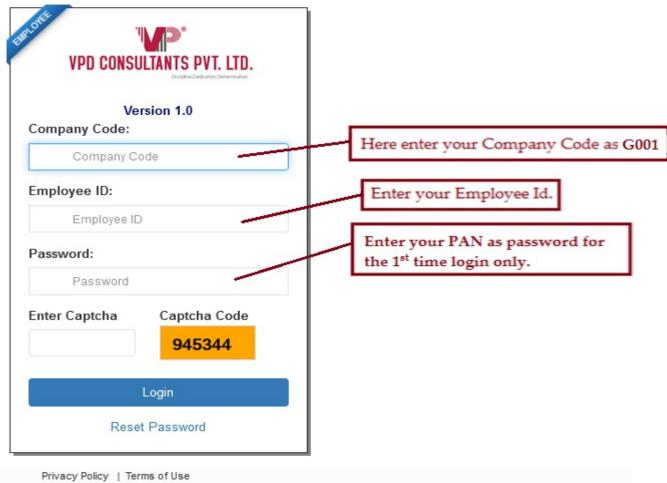


# ONLINE RETIRAL MODULE

By VPD Consultant Pvt. Ltd.

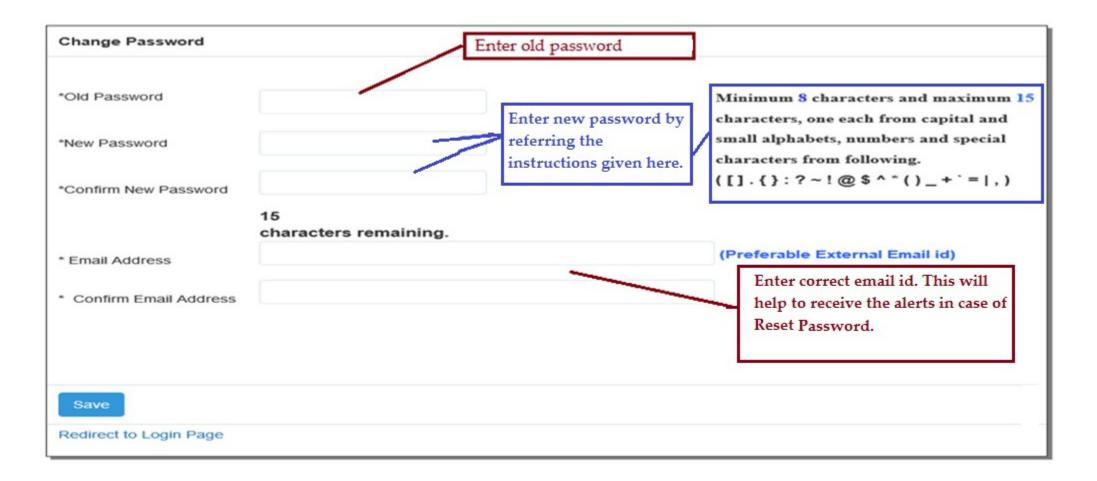
The Online Retiral Module can be accessed from: https://www.vpdconsultants.com/employeelogin.aspx



Copyright. All Rights reserved. VPD Consultants Pvt. Ltd

Site best viewed in Google Chrome, Microsoft Edge & Firefox 11 or above.

After first time login you will get below screen where you need to change the your default password to another password.



In case you want to reset your password, enter the Company Code, your Employee Id and then click on the "Reset Password" link. You will receive a mail through the registered email address, you had updated in the Change Password screen, with instructions to reset your password.

VPD CONSULTANTS PVT. LTD.	
Version 1.0 Company Code:	
G001	
Employee ID:	
10001	
Password:	
Password	
Enter Captcha Captcha Code 343789	
Login	1

Privacy Policy | Terms of Use Copyright. All Rights reserved. VPD Consultants Pvt. Ltd

### Home Page

After login you will get the home page where you will get the option of Query Tracking, Provident Fund, Forms, Utilities & Help .

🚓 Home		
Query Tracking	S A STATE	
Q Provident Fund	<i>!! WELCOME !!</i>	
🖺 Forms	• Click on the desired option given on left side of the page to view balance, nomination or use	e other utilities.
Utilities	• Click on the link titled `Home' to access the Home Page options.	
🖒 LogOut	• Changes effected during the month would get reflected in the first week of the following mo	onth.
	• Confirm your updated Email Id under Utilities> Change Password option, to get the ma and Reset Password.	ils of Forgot Pa
	• You can view your PF balance under Provident Fund> Balance page.	
	• The balance shown under Current Year & Previous Year are pre-audit figures.	
	Click on Printable Statement to download the PF Statement.	
	• Users can fill the forms online and generate the pdf file. The pdf file is to be signed and su supporting documents (if any) to the HR for further process.	ibmitted along-w
	• If the nominee details are not visible under Nomination option, fill the Nomination Form g submit to HR. The nominee details will get displayed only when the Nomination form det VPD system.	
	• The data is uploaded in the last 4 working days of the month. During this time the Modult to the users.	e will not be acc

### Query Tracking

In this section, you have 2 options – New Query and View Query

## New Query

Here you can post your queries to VPD. After sending the query, the system will generate a Reference number for the query for further follow-up. For eg. G001\_1.

Send Query:	Type your Query subject	
Subject		
Type Details here		
	Type your Query in this box.	
Click Here To Attach File	You can attach any query related document.	
SEND	After filling all the details click here to send your query.	

View Query

	KING						
View Query:		You can see	You can see your query status here.				
10 Result				Search	ı:		
Case Number	Subject	Туре	Sent Date	Status	Reply Date		
V008_829	Test	Provident Fund	27/07/2022	Solved	27/07/2022	Details	Click on 'Deta
V008_824	Test Query	Provident Fund	20/07/2021	Solved	26/05/2022	Details	to view the re
v008_823	Test query for UAT	Superannuation Fund	21/06/2021	Solved	21/06/2021	Details	to your query
v008_822	test	Gratuity Fund	21/06/2021	Pending		Details	
v008_821	Test query for UAT	Provident Fund	21/06/2021	Pending		Details	
V008_820	Test query for UAT	Superannuation Fund	06/05/2021	Solved	06/05/2021	Details	
V008_819	To Fill the pf form on epfo site	Provident Fund	06/05/2021	Solved	06/05/2021	Details	
V008_818	Other QUery	Provident Fund	06/05/2021	Solved	06/05/2021	Details	
V008_817	Test Error	Other	04/05/2021	Solved	04/05/2021	Details	
V008_816	Error test	Other	04/05/2021	Solved	04/05/2021	Details	


Showing 1 to 10 of 120 entries

< Prev 1 2 3 4 5 ... 12 Next >

### Provident Fund

○ In this section, there are 4 options –

- •Personal Profile
- Nomination
- •Transfer Tracking
- •Balance



### Provident Fund-Personal Profile

Here you can view your personal details like, Permanent address, Date of Birth, Date of Joining, PAN, PF number, Previous PF number (if any), Date of Leaving etc.

nployee Details Provident Fun	d Details Superannuation Fund Details	Bank Details			
Employee Number:	10001				
Name:	ASHOK PATIL				
Father/Husband Name:	Narayan				
Gender:	Male				
Permanent Address:	MALAD (W), MUMBAI				
Mobile No.:	1234567891	You can view your details.			
Nationality:	-				
Date of Birth:	24/08/1951				
Date of Joining:	15/01/2002				
Email ld:					
UID(Aadhar Card No):	•••••9123				
Date of Leaving:	-				
Date of Settlement:	-				
PAN:	**STP095** Re	efer notes given.			
1: In case of Transfer within Grou	p Companies, Date of Joining will remain as	per Company's Record and as per Company's Policy.			

### Provident Fund-Provident Fund Details



### Superannuation Fund Details

EMPLOYEE DETAILS				
Employee Details	Provident Fur	nd Details	Superannuation Fund Details	Bank Details
Superannuation Nur	mber/ LIC ld:	Not App	plicable	
Superannuation Joi	Superannuation Joining Date: Not Applicable		blicable F	Refer notes given
Note 1: In case of Tra	insfer within G	roup Comp	panies, Date of Joining will rem	ain as per Company's Record and as per Company's Policy
Note 2: For any upda	ition in your pr	ofile, coord	linate with your HR Dept.	

### Provident Fund-Bank Details

nployee Details	Provident Fund Details	Superannuation Fund Details	Bank Details
ank Name:	Punj	ab National Bank	
ank Account No:	count No: 1234567891****		You can view Bank details
FSC No:	PUN	B0000240	
1: In case of Trans	fer within Group Compani	es, Date of Joining will remain as	per Company's Record and as per Company's Policy.
2: For any undation	on in your profile, coordina	te with your HR Dept	

### Nomination

This screen will be visible through Provident Fund-→ Nomination. Here you can view your PF nomination details updated in your Form 2.

lomination Details								
Employee Number: 10001								
Nominees								
	1	2	3	4				
Name	MEENAL	MRUNALI	MOHINI					
Nominee's Relationship with the Member	Wife	Daughter	Daughter	Your PF nomination				
Share	50.00	25.00	25.00	details will display here.				
Date of Birth	01/01/1957	01/01/1987	04/01/1989					

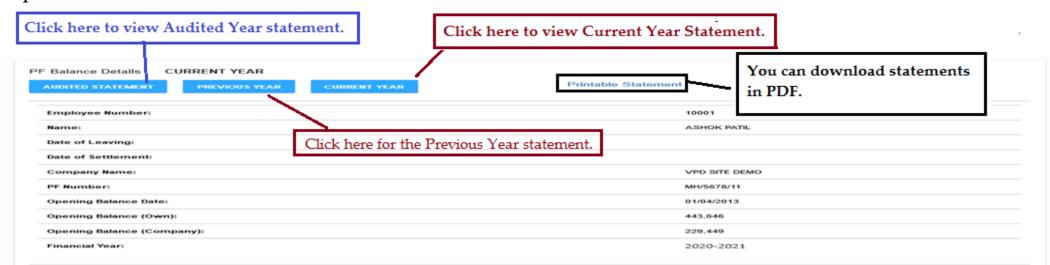
### Transfer Tracking

This screen will be visible through Provident Fund- $\rightarrow$  Transfer Tracking. Here you can view the status of your Transfer-In of previous Company (if any).

ansfer Tracking		
mployee Number: 10001		
	Form 13	
	1	2
Received By VPD Date:	10/12/2009	10/12/2009
Document Dispatch to Company for Sign Date:	10/12/2009	10/12/2009
Document Submitted to PF Office/Trust Date:	10/12/2009	10/12/2009
Ex Employer Name:	XYZ Pvt Ltd	XYZ Pvt Ltd
Address of Ex Employer:	Tourist Park, Post Box No-12345, Carter Road, Bandra(East) Mumbai- 400066.	Tourist Park, Post Box No-12345, Carter Road, Bandra(East) Mumba 400066.
Previous PF Number:	MH/1234/123456	MH/1234/123456
Previous PF Membership Date:	02/06/1999	02/06/1999
lame of Previous Employer's PF Office:	Regional Provident Fune Commissoner, Bandra	Regional Provident Fune Commissoner, Bandra
Address of Previous Employer's Trust / PF Office	at 341, Bhavishya Nidhi Bhavan, Bandra (East), Mumbai - 400 051	at 341, Bhavishya Nidhi Bhavan, Bandra (East), Mumbai - 400 051

### Balance

You can view the PF Balance for the Current Year (under Current Year tab) as on the last day of the previous month and the Previous Year PF Balance (under Previous Year tab) as on 31st March. Once the Previous Year data is audited, the Previous Year tab will get disabled and you can view the audited PF Balance under Audited Statement tab. Also, you have the provision either to save or print the PF Statement.



	Contribution		Transfer- In		Permanent Withdrawal			NRW Refund			Remarks	
	Employee	Company	VPF	Employee	Company	Employee	Company	VPF	Employee	Company	VPF	
Apr	3,000	2,459	625	0	0	0	0	0	0	0	0	
May	3,000	2,459	625	0	0	0	0	0	0	0	0	
Jun	3,000	2,459	625	0	0	0	0	0	0	0	0	
Jul	0	0	0	0	0	0	0	0	0	0	0	
Aug	0	0	0	0	0	0	0	0	0	0	0	
Sep	0	0	0	0	0	0	0	0	0	0	0	
Oct	0	0	0	0	0	0	0	0	0	0	0	
Nev	0	0	0	0	0	0	0	0	0	0	0	
Dec	0	0	0	0	0	0	0	0	0	0	0	
Jan	0	0	0	0	0	0	0	0	0	0	0	
Feb	0	0	0	0	0	0	0	0	0	0	0	
Mar	0	0	0	0	0	0	0	0	0	0	0	
Total:	9,000	7,377	1,875	0	0	0	0	0	0	0	0	

EPS Contribution during the Year: 5,	000				
	Click here to	view information regarding			
Pension Contribution Note	Employee's P	ension Scheme.	1		
		Summary			
(Amount in ₹)					
	Balar	nce Upto Date: 31/07/2020		Your O	pening Balance will display here.
	Employee	Company	VPF	Total	
Opening Balance	443,646	229,449	0	673,095	
ADD : Current Contribution	9,000	7,377	1,875	18,252	Your contribution will
ADD :- Transfer - In	0	0	0	0	display here.
LESS :- Permanent Withdrawal	0	0	0	0	
Add :- NRW Refund	0	0	0	0	
* ADD :-Interest	13,156	21,267	9,870	44,293	Your upto date interest will
Closing Balance	465,802	258,093	11,745	735,640	display here.
Total Balance as of Date:			735,640		
Notes					
i) Interest will be calculated as per the last declare	d rate by Trustees. Current rate of inte	erest is 8.5%. However final rate of interest w	vill be taken into consideratio	n after notification by the Trus	itees
ii) Interest is calculated on Monthly Running Balance	ce (Known as MRB). Employee opening	balance = Employee balance + VPF balance	3		
iii)The balances shown are pre-audit figures. The	figures may change subject to audit.			Refer notes given	
iv) The contribution shown against April to March i	is for the wage period: April to March.				
v) Member data is updated in the last four working	days of each month.				
The Income Tax Appellate Tribunal, Bench 'B', Bang the interest earned by the employee from the date the same view, TDS will be deducted on Interest e	of resignation/retirement till the date of	f settlement is taxable. However, Tribunal of o			

.

### Advisory note on Pension Contribution Scheme

#### **Employees' Pension Scheme (EPS)**

#### **EPS** Contribution

The PF Contribution payable by employee as well as employer is @ 12% of the PF Salary (Basic+D.A) and out of the contribution payable by the employer, a part of contribution @ 8.33% is diverted to Employees' Pension Scheme subject to maximum of Rs.1250/- p.m (w.e.f 01.09.2014. Prior to that i.e upto 31.08.2014 it was Rs.541/-p.m)

The maximum pensionable salary is limited to Rs. 15,000/-p.m w.e.f 01.09.2014. (prior to that it was Rs.6500/-p.m)

Note: A] In case of an Indian Employee,

a) if the PF Salary is more than or equal to Rs.15,000/-, then Pension Contribution will be maximum of Rs.1250 /- per month.

e.g: A having PF Salary Rs.16,000/- p.m. His Employee PF Contribution = 12% of 16,000 = Rs.1920/-Company Contribution= PF Contribution + Pension Contribution a) Pension Contribution = 8.33% of 15,000 = Rs.1250/b) PF Contribution = 1920 - 1250 = Rs.670/-

b) if the PF Salary is less than 15000/-, then the Pension Contribution will be calculated @ 8.33% on PF Salary per month.

e.g: B having PF Salary Rs.10,000/- p.m. His Employee PF Contribution = 12% of 10,000 = Rs.1200/-Company Contribution= PF Contribution + Pension Contribution a) Pension Contribution = 8.33% of 10,000 = Rs.833/b) PF Contribution = 1200 - 833 = Rs.367/-

B] In case of an International Employee, the Pension Contribution will be @ 8.33% on entire Monthly PF Salary. e.g: IE having PF Salary Rs.1,00,000/- p.m. His Employee PF Contribution = 12% of 1,00,000 = Rs.12000/-Company Contribution= PF Contribution + Pension Contribution a) Pension Contribution = 8.33% of 1,00,000 = Rs.8330/b) PF Contribution = 12000 - 8330 = Rs.3670/-

#### EPS Balance

EPS is a defined benefit scheme and not defined contribution scheme. Hence the EPS monthly contribution or the accumulated balance has no relevance.

EPS contribution @ 8.33% is transferred to RPFC (Regional Provident Fund Commissioner) as the compliance under EPS is being managed by EPFO (Employee's Provident Fund Organisation). Therefore, the EPS contribution is not reflected in the Members Statement.

#### **EPS Withdrawal Benefit**

a) If an employee resigns before completing 10 years of pensionable service and / or before attaining the age of 58 years, he is entitled for withdrawal benefit or may opt for Scheme Certificate by submitting Form 10C.

b) If an employee resigns after completion of 10 years or more of pensionable service, he becomes eligible for Monthly Member Pension on completion of 58 years of age. For obtaining pension, member has to submit an application in Form 10D.

### **Printable Statement**

#### 22/09/2020 15:01:33 PM

Amount in INID

Your Balances will display here.

#### VPD SITE DEMO

VPD SITE DEMO EMPLOYEES PROVIDENT FUND

Aravalli Business Centre, 5th Floor, R.C. Patel Marg,Roshan nagar,next to bata showroom, Borivali (West), Mumbai 400 092. Maharshtra,India.

Member's Annual P.F. Statement for the year : 2020-2021

	ASHOK PATIL		E		10001		PAN :	ABGTOOD	EAT.		
Name :				p No :				ABSTP09			
PF No :	MH/5678/11		DO	Ji	15/01/2002		DOM :	01/04/199	6		
EPS No :	MH/5678/401		EP	S Jndt :	15/01/2002		UAN:	10010960	0609		
Months		Contribution		Tr	ansfer In	Permanent Withdrawal			NRW Refund		
	E	mployee	Company	Employee	Company	Employee	Company	Emp	oyee	Company	
	PF	VPF	PF					PF	VPF	PF	
Apr	3,000	625	2,459	0	0	0	0	0	0	(	
May	3,000	625	2,459	0	0	0	0	0	0	(	
Jun	3.000	625	2,459	0	0	0	0	0	0	(	
Jul	0	0	0	0	0	0	0	0	0	(	
Aug	0	0	0	0	0	0	0	0	0	(	
Sep	0	0	0	0	0	0	0	0	0	(	
Oct	0	0	0	0	0	0	0	0	0	(	
Nov	0	0	0	0	0	0	0	0	0	(	
Dec	0	0	0	0	0	0	0	0	0	(	
Jan	0	0	0	0	0	0	0	0	0	(	
Feb	0	0	0	0	0	0	0	0	0	(	
Mar	0	0	0	0	0	0	0	0	0	(	
Total :	9,000	1,875	7,377	0	0	0	0	0	0	(	

**EPS Contribution during the Year : 5789** 

#### Summary

Your Pension contribution will display here.

				Amount in IN
		Employee	Company	Total
PF Openin	g Balance	443,646	229,449	673,095
Add : Curr	ent PF	9,000	7,377	16,377
Add : Curr	ent VPF	1.875	0	1,875
Add : Tran	sfer In	0	0	0
Add : Inter	est Earned	23,026	21,267	44,293
ess : Pen	manent Withdrawal	0	0	0
Add : NRV	Refund	0	0	0
PF Closing	Balance	477,547	258,093	/ 735,640
Sr No	Name of Nominee	Relation Share		
1	MEENAL	Wife 50.00	Your PF nomination details will displ	av here
2	MRUNALI	Daughter 25.00	Tour IT nonunauon details will dispr	ay nere.

-		
3	MOHINI	

25.00 Daughter THIS IS A COMPUTER GENERATED STATEMENT. SIGNATURE NOT REQUIRED

Notes

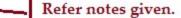
i) Interest will be calculated as per the last declared rate by Trustees. Current rate of interest is 8.5%. However final rate of interest will be taken into consideration after notification by the Trustees

ii) Interest is calculated on Monthly Running Balance (Known as MRB). Employee opening balance = Employee balance + VPF balances

iii)The balances shown are pre-audit figures. The figures may change subject to audit.

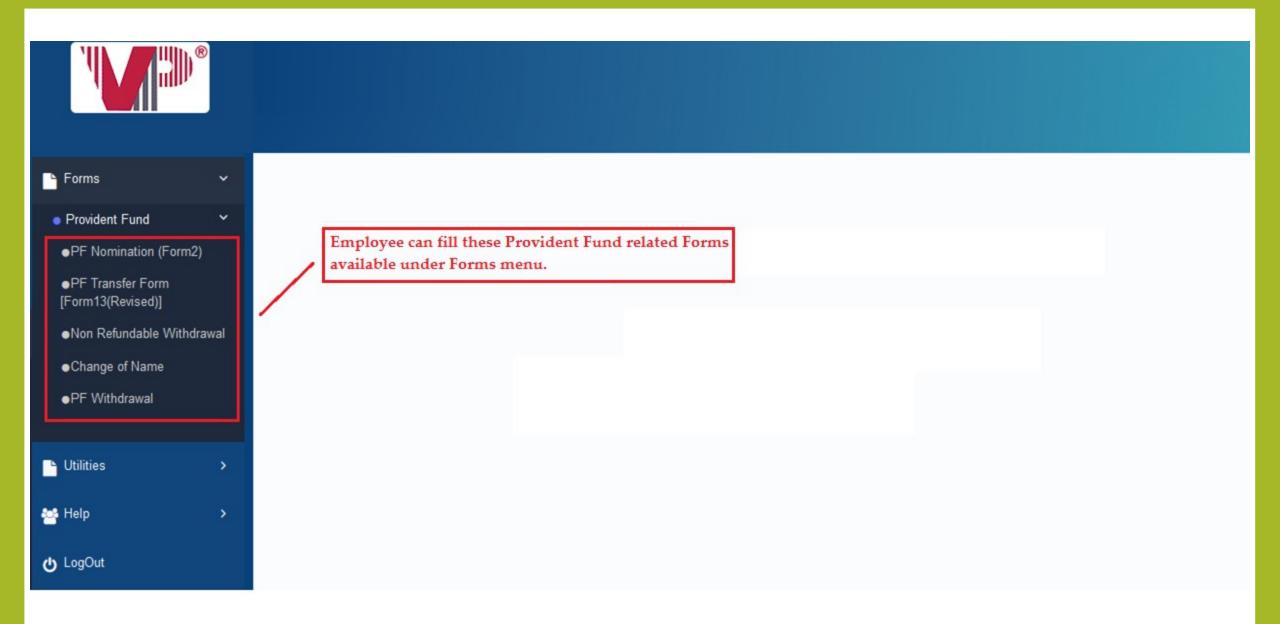
iv) The contribution shown against April to March is for the wage period: April to March.

v) Member data is updated in the last four working days of each month



# Forms- Provident Fund

Under this utility you can fill-up online, Provident Fund related forms like PF Nomination (Form2), Non-Refundable Withdrawal & PF Withdrawal. Here you have to fill the details as instructed on the interactive form. Once you have completely filled the PF Nomination click on Save and generate the pdf file. No need to submit the form to HR department, as once the E-sign process is completed, the form will automatically move ahead for Processing. You will get alert notifications at every stage of your application. For instance, Application received, Accepted, Rejected (with reason for rejection), Settlement Processed, Payment made, etc. Further, you will also be alerted when your Annexure K is updated on the Module.

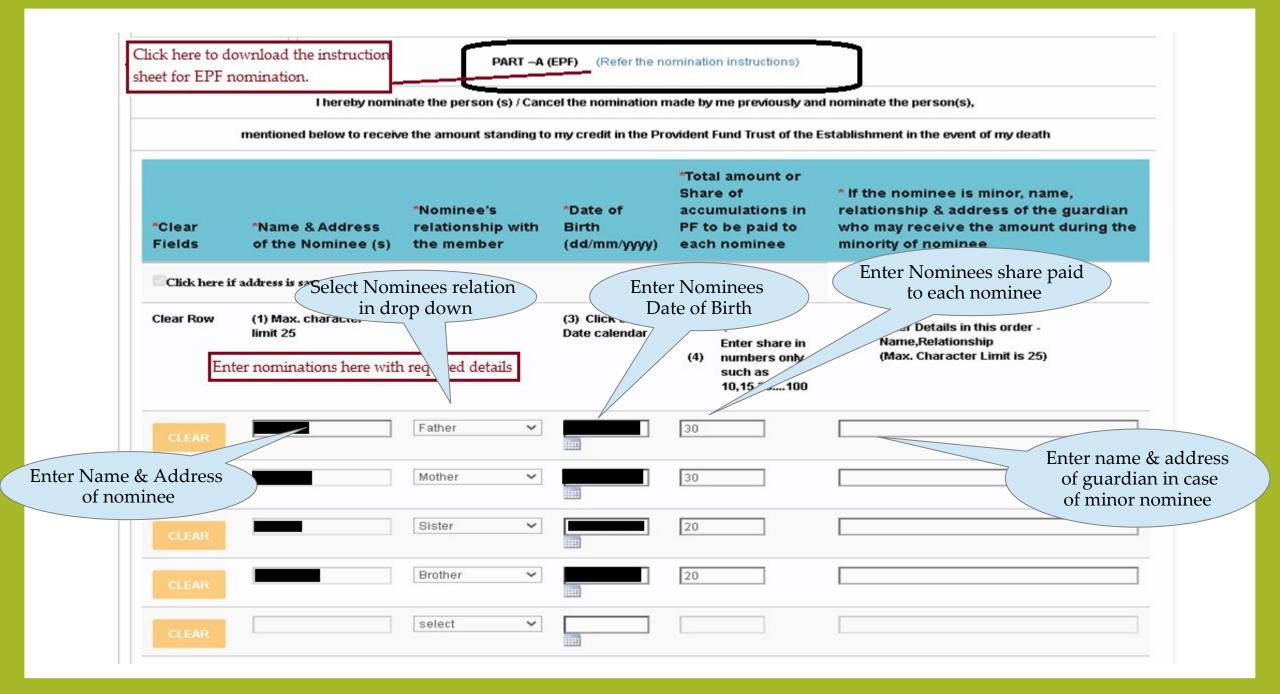


# Nomination Form (Form 2)- Application Entry Page

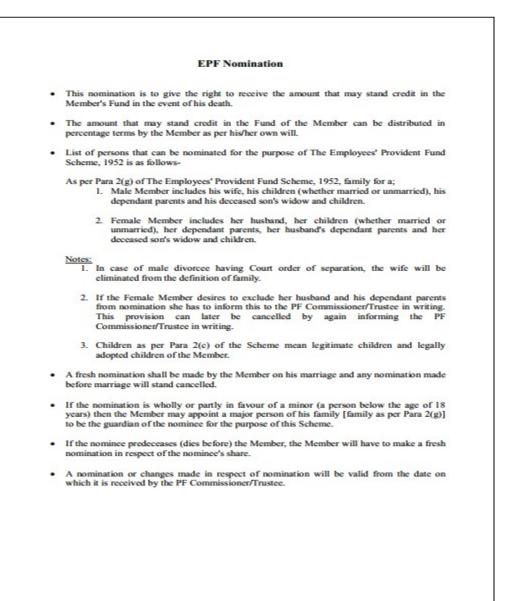
#### FORM 2

			All *(a	sterick) ma	ark fields are mandatory.
In Du	plicate				
				1	
				Z	NUM ATTEND
		Net McConcentration			
		Employee Id:	-		
		Date of Appointment:	03/	01/2020	FORM2(REVISED)
	NOMINATI	ON AND DECLARATION FORM		Gr.No.	).
FC	OR UNEXEMPT	ED / EXEMPTED ESTABLISHMENTS		Office:	n
		Declaration and Nomination	Form u	nder the Empl	ployees' Provident Funds and Employees' Pension Scheme
	(	Paragraph 33 and 61 (1) of the Employee:	s' Provi	dent Fund Sch	cheme, 1952 and Paragraph 18 of the Employees' Pension Scheme, 1995).
1.	*Name :				Check all the updated details and update the blank details
2.	*Date of Birth:		3.	P.F. Account No.	at 3a. E.P.S.No:
	'UID No.		3c.	'UAN:	

3b.	*UID No. (Aadhar Card):			]	Зс.	*UAN:									
۹. ect Na	Gender: ationality	Male Ferr	nale Tra	ansgender	5.	*Marital Status :	Unr	narried 🗸	]	5a.	*Mobile No.			Enter r	nobile no
	*Father's Name:					"Husband's Name:									
6.	Nationality:	Indian 🗸			7.	E-Mail ID:	(Requi	re for receiving	OTP and Ma	ail alert	ts.)		OTP will	for e-sig receive o	n applica n this ma
-8.	Present Addre	ss:								_					
	or/Block No. :	ss :		]	Nan	ne of the Premise	s/Bidg :			Are :	a/Locality				
Do		ss : 		]	Nan		s/Bldg :				a/Locality				
Do	or/Block No. :	ss :		]	_	te :	s/Bldg :				a/Locality		~	Enter	present
Do Tov Co	or/Block No. : wn/City : ountry:	ss :	is same as l	] ] Present Adda	Stat	te :		d details and	update ti	:		ls		Enter addres	present ss details
Do Tos Co	or/Block No. : wn/City : ountry:	manent Address	is same as l	] ] Present Adda	Stat	te : :		details and	update t	:		ls		Enter	present ss details
Dou Tox Cou	oor/Block No. : wn/City : ountry: Tick here if Pen	manent Address	is same as l	] ] Present Adda	Stat Pin	te : :	update	d details and	update t	: he bla				Enter addres	present ss details
Do Tos Co ?9. Do	or/Block No. : wn/City : ountry: Tick here if Pern . Permanent Ad	manent Address	is same as l	] ] Present Adda	Stat Pin	te : : Check all the ne of the Premise	update	details and	update ti	: he bla Are	ank detai				present ss details ermanent



### Nomination Instructions



*Address:
*1.* Certified that I have no family as defined in the Wrust Rules and should I acquire a family here after the above nomination should be deemed as cancelled.
If you have family as defined under EPF & MP Act. 💿 If you do not have family as defined under EPF & MP Act.
2. * Certified that my father/ mother is/are dependent upon me.
Not Dependent       Dependent Parents means those parents, whose income from all the sources does not exceed Rs. 9,000/- per month.'

### Alert post Save as Final mode

• Form Saved successfully.

• Please complete E-Sign to process the form.

• You need to submit EPS Nomination details through https://unifiedportal-mem.epfindia.gov.in/memberinterface/



### E-sign Process

For the authentication, the user has to E-sign the application. The E-sign code is mailed to the employee through the email id updated in the application. Unless the process is completed the application is not forwarded ahead for processing.

* Certified that my father/ mother is/are dependent upon me.	
Not Dependent     Dependent	Form is forwarded for processing.
Date: 09/09/2020	ок
* E-Signature amehAM GENERATE CODE VE	ERIFY-ESIGN
• The validity of E-Sign Code is 10 minutes.	Verify the code received on email.
Your Form will not be processed unless the E-Signature Click here to generate the code.	ign is verified.

## E-sign Code Mail Alert

Subject: Form-2 Form To: From: Date: 22/04/2021 04:57 PM E-sign code will receive through mail after click on Generate code
CAUTION: This email originated from outsid
Do not click links or open at the sender and know the content is safe.
Dear Member,
Your E-sign code for Provident Fund Nomination Form verification is'zaaoZA'
Please do not share this code with anyone.
Thanks And Regards VPD Team * This is a post-only mailing. Replies to this message are not monitored or answered. *

# Post Save as Final Mode when the user re-visit to the Form

### vpdnew.vpdconsultants.com says

You cannot update the details on the system directly. To take print of the form click on `Generate Form`.If you wish to make changes prior to taking a print, use the provision of `Revise Nomination`.

Alert will get display, if user revisit the form. Click OK to move ahead.

ок

### Form Wise Status

Under this utility you can view the claim status of your Forms.

🖀 Home		You can select Form here
Forms	•	Form : - Select Form
• Provident Fund	>	
• Superannuation Fund		
Gratuity Fund		Action :
Form Wise Status		You can check claim status after select
🖒 LogOut		Action & click on View

### **Application Status**

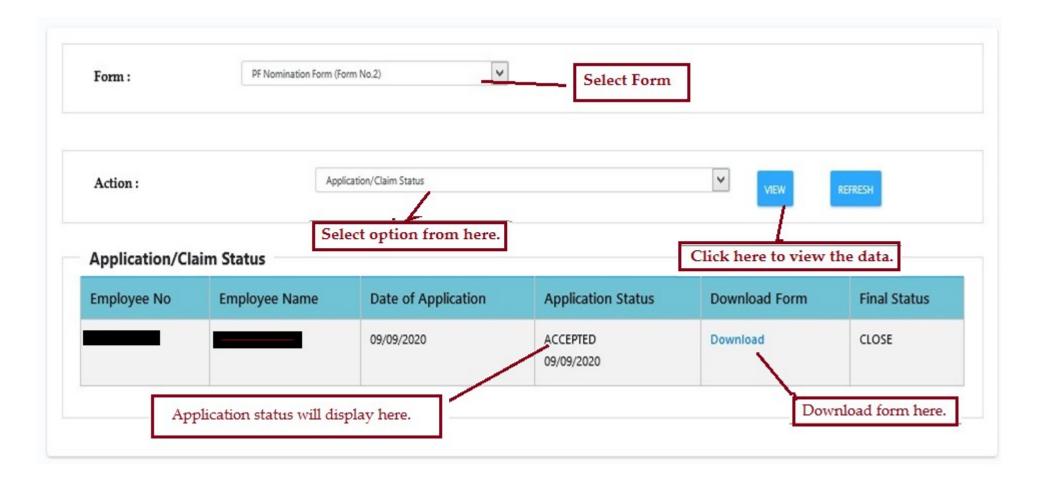
Employee can view his/her Application status.

Form :		Form (Form No.2)	Select For		
Action :	Ар	plication/Claim Status		YIEW	REFRESH
Application/Cl	aim Status ———	Select option from here.		Click here to view the	data.
Employee No	Employee Name	Date of Application	Application Status	Download Form	Final Status
			PENDING	Download	OPEN
		Application status will dis		Doursloo	d form here.

### Application Accept Mail alert

Subject: Form 2 (PF Nomination) To: From:
Date: 22/04/2021 05:10 PM
CAUTION: This email originated from outside of the organization. Do not click links or open attachments unless you recognize the sender and know the content is safe.
Your Form 2 (PF Nomination) application has been accepted.
Thanks And Regards You will get this mail after application is accepted.
* This is a post-only mailing. Replies to this message are not monitored or answered. *

### Application Status (accepted application)

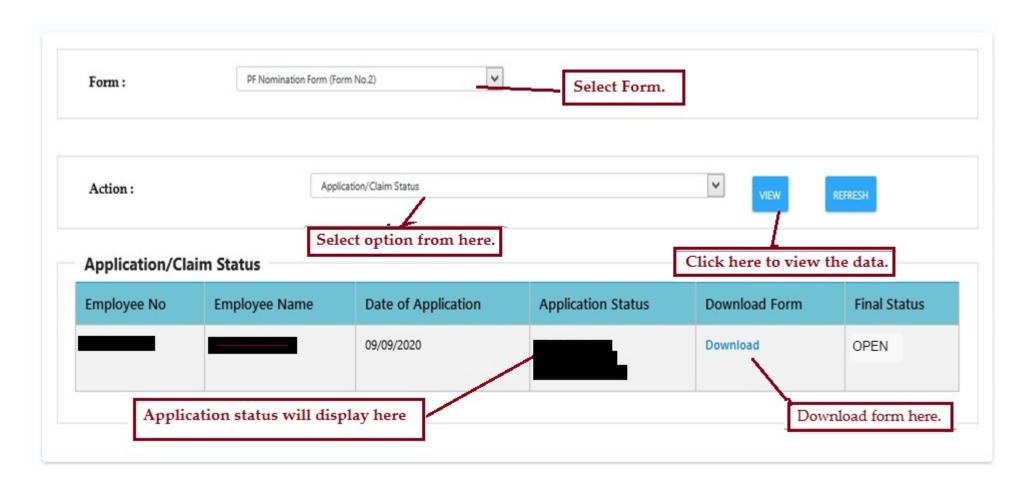


### Application Reject Mail Alert


<ul> <li>Subject: Form 2 (PF Nomination)</li> <li>To:</li> <li>From:</li> <li>Date: 22/04/2021 05:06 PM</li> </ul>
CAUTION: This email originated from outside of the organization. Do not click links or open attachments unless you recognize the sender and know the content is safe.
Your Form 2 (PF Nomination) application has been rejected and reason is :Incorrect signature image uploaded.
Thanks And Regards VPD Team
$\star$ This is a post-only mailing. Replies to this message are not monitored or answered. $\star$

### Application Status (rejected application)

Employee can view the application rejected status along with rejected reason. Post rejection the application get converted into the editable format for correction. Rest of the process is same to process the application



### PF Nomination Form – Page



Print form will generated post Save as Final & click on Generate Form.

P.T.0

## PF Nomination Form – Page 2

Employee Name :	PF NO.: KDMH
Date : 20/07/2021 03:00:09 PM	Signed by
c	ERTIFICATE BY EMPLOYER
	essed before me by Shri/Smi/Miss ASHWINI KHOGIR employed in our establishment after
Place :	FOR VPD SITE DEMO
	This form has been approved by
Date :	Date : - 18/11/2021 18:09 PM
	Authorised Signatory
	Name & Address of Employer
* Scan Signature Verification Process :	
* Write your signature in black ink on a plain white paper.	
* Scan your signature and save it in .jpegjpg, .png format wi	th 300*500 resolution
* Maximum file size allowed 50 kb.	
* Ensure that the scan image is clear & visible.	

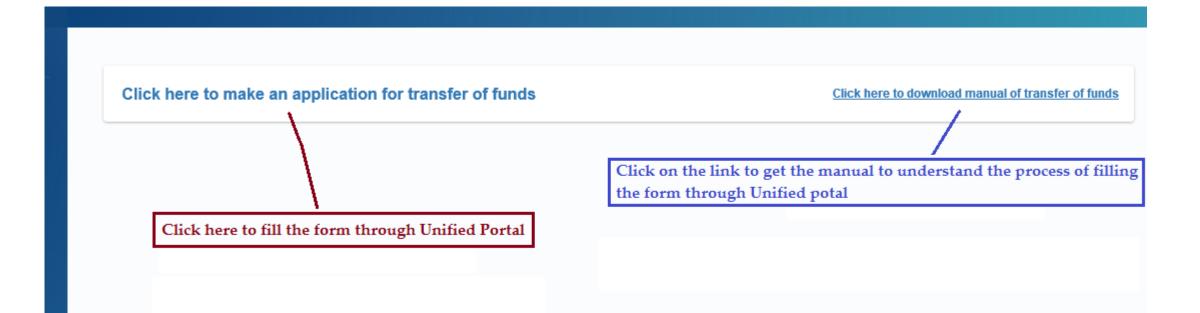
## PF Transfer Form[Form 13 (Revised)]

After click on PF Transfer Form the alert message will get displayed where you have to confirm the status of Previous employment.

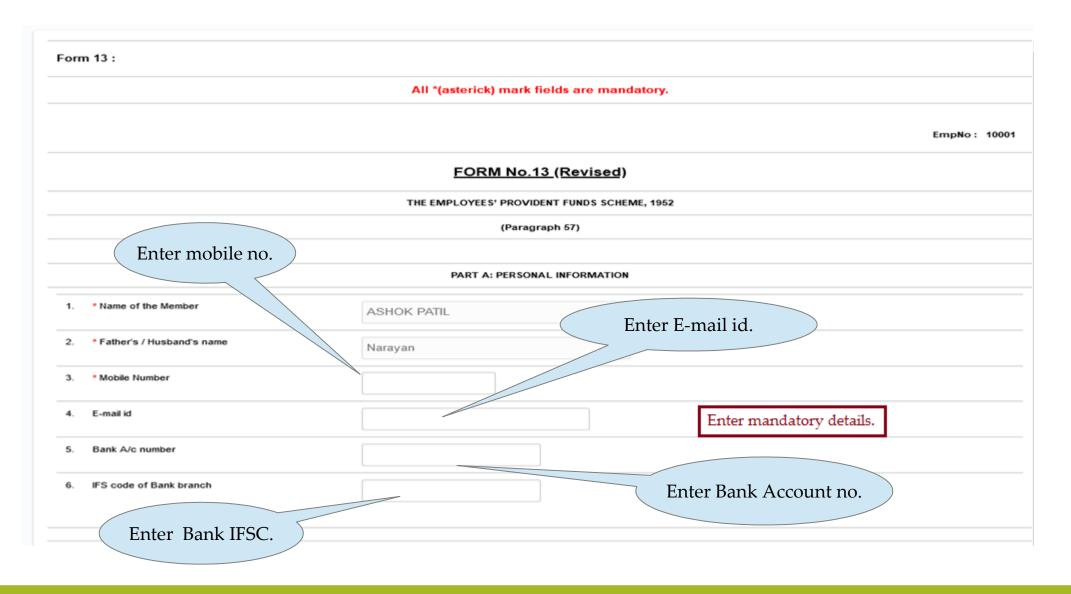
If you select the option 'Yes' then one link will get displayed. Click on that link. It will redirect to the EPFO UAN Member e\_SEWA Protal where employee can fill transfer form .

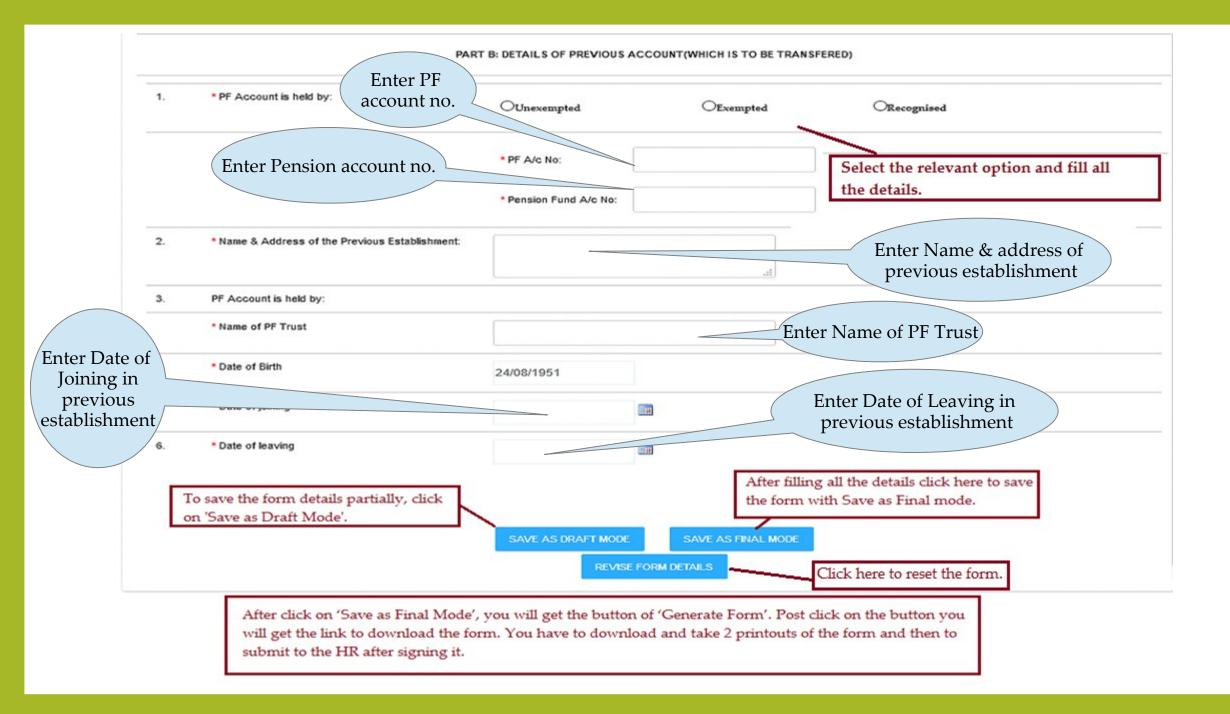
"In your previous company were you contributing towards provident fund and/or pension fur Miscellaneous Provisions Act, 1952?" Yes No	nd as per the provisions of the Employees Provident Fund &
	Read the question & select appropriate radio button.

If you select the option 'Yes' then the EPFO link for Online Transfer Claim Portal is provided for filling online transfer claims. Also the user guidance manual is given to help the employees to understand the process to fill the form online.



If you select the option 'No' then Form will get open where you can fill the required details.





## Change of Name Form

# In case, there is a change in your name, fill this form and submit along-with required supporting documents to the HR department.

	Date :	22/09/2020
	- From I	
	- Prom (	* Employee Full Name (New Name)
		* Employee Address
		Employee Id : 10001
D SITE DEMO EMPLOYEES PROVID	NENT EUNO	
		vroom, Borivali (West), Mumbai 400 092. Maharshtra,India.
Regional Commisioner Office at Boriv vali-W , Mumbai	zali	
	REF. : E.P.F.	ME IN RESPECT OF SELF No MH/5678/11 R No
r Sir,		
quest you kindly to effect the following	changes: Enter your old deta	tils here. Enter new details here.
ame	OLD NAME	NEW NAME
ather's / Husband's Name		
urname		
eason for change	Please Select 🗸	
cimen Signature	Old Signature	New Signature
iew of the above, I am also enclosing cl: As above.		for your record. You are requested to carry out necessary changes at your
anking you,		
inking you,	Yours faithfully.	
	ř.	
	A/C No. MH/5678/401	
/hether you are submitting this form al	ong with PF Withdrawal form / form19 / form	2? OYes ONG Select the correct option.
	SAVE AS DRAFT MODE	
o save the form details partially,		SAVE AS FINAL MODE
	REVISE	After filling all the details click here to
ick on 'Save as Draft Mode'.		the form with Save as Final mode.
		die forme white ouver as Finan moute.
		Click here to reset the form.
	L	
	1. 1 1 1 1 1 1 1 1 1	at 'Concrate Korm' Doct click on the button you will get the link to
After click on 'Save as	Final Mode', you will get the button (	of 'Generate Form'. Post click on the button you will get the link to
		outs of the form and then to submit to the HR after signing it.

## Non-Refundable Withdrawal Form - NRW Calculator Construction of House

	N	lon Refundable Wi	thdrawal Calculator		
Employee No.	-	Employee Name			
Date of Leaving					
Purpose of Withdrawal	Construction of He	ouse.			~
Purpose	Construction of House.				
Conditions		membership of the Fund. e of contribution with interest	Select the 'Purpose of With thereon standing to his credit in the		And the second second second
	(iii) Declaration from m	ember that Flat under constru	uction is free from encumbrances a	and same is under title (	of member and/or the <b>spous</b>
No of Months	(iii) Declaration from m	ember that Flat under constru	uction is free from encumbrances a Enter details.	Percentage (%)	of member and/or the <b>spous</b>
	( and the second s			Percentage	-
No of Months Member's contribution No. of months X Wages	( and the second s	Company's contribution		Percentage (%) Total contribution	-
Member's contribution	( and the second s	Company's contribution	Enter details.	Percentage (%) Total contribution	100 Enter details.
Member's contribution	36	PE Mage: Company's contribution Cost of construction (A CALCULATE	Enter details.	Percentage (%) <u>Total</u> <u>contribution</u>	100 Enter details.
Member's contribution	36	PE Mage: Company's contribution Cost of construction (A CALCULATE	Enter details.	Percentage (%) <u>Total</u> <u>contribution</u>	100 Enter details.

## Purchase of site for construction of House

* Indicates mandatory fields					
		Non Refundable With	drawal Calculator		
Employee No.		Employee Name			
Date of Leaving					
Purpose of Withdrawal	Purchase of Si	ite for construction of House			
Purpose	Purchase of Site for	r construction of House	Calentation Theorem of	TA7:41 4	1:-4
Conditions		s. of membership of the Fund. share of contribution with interest the		Withdrawal' from the	
No of Months	24	* PF Wages	Enter details.	Percentage (%)	100
Member's contribution		Company's contribution		Total contribution	
No. of months X Wages		<u>Agreement value</u>	Enter details.		
Balance amount to be paid	as per agreement	Enter details.			
		CALCULATE	Click	here to reset the calcul	ator.
Non Refundable Withdrawal	- Eligible Amount (least of	( above 4)			
Afte	er filiing all details click	here to			

## Further Addition, alterations or improvements to the dwelling.....

* Indicates mandatory fields					
		Non Refundable W	/ithdrawal Calculator		
Employee No.		Employee Name			
Date of Leaving					
Purpose of Withdrawal	Further Additio	ns, alterations or improvemer	nts to the dwelling house owned	by the member or by	the spouse or jointly by 🥆
Purpose	Further Additions, alte	rations or improvements to the dwellin	ng house owned by the member or by the	e spouse or jointly by the mer	nber and the spouse.
Conditions	(i) After 10 years of f	irst withdrawal for alterations/modifica	ation		
<sup>®</sup> Date of first withdrawal for alterations/modifications		(TER)			
No of Months	12	* PF Wages	Enter details.	Percentage (%)	100
Member's contribution			·		
lo. of months X Wages		Cost of additions, alter competent architect cert	ations or improvements to the dwe tificate)	lling house (As per	Enter details.
		CALCULATE	RESET	Click here to res	et the calculator.
Ion Refundable Withdrawal - E	ligible Amount (least of al	bove 3)			
		re to To fill the Fo	orm Click here		

## Repayment of loan raised for construction or purchase of a house

mployee No.		Employee Name			
ate of Leaving					
Purpose of Withdrawal	Repayment of loan	raised for construction or pu	irchase of a house.		
urpose	Repayment of loan raised f	for construction or purchase of a hou		Purpose of Withdra	aveal' from the list
Conditions	(i) Minimum 10 years. Meml	bership of the fund,	Select ute	r urpose or withdra	awai nom me ist.
			anding to his credit in the Fund should I registered Co-operative society, State H		
	(iv) The loan should be obt	ained in the name of the member or s	nouse of the member or jointly by the n	ember and spouse.	
lo of Months	(iv) The loan should be obt	PF 10/2000	pouse of the member or jointly by the m	Percentage (%)	100
	6				100
No of Months Member's contribution No. of months X Wages	6	* PF \%/www Company's contribution		Percentage (%) Total contribution	100
Member's contribution	6	* PF \%/www Company's contribution	Enter details.	Percentage (%) Total contribution	Enter details.
fember's contribution Io. of months X Wages	36	* PF Manage Company's contribution * Outstanding amount to be CALCULATE	Enter details.	Percentage (%) Total contribution inancial Institution	Enter details.
fember's contribution Io. of months X Wages	6	* PF Manage Company's contribution * Outstanding amount to be CALCULATE	Enter details.	Percentage (%) Total contribution inancial Institution	Enter details.

## Illness of employee or member of his family

* Indicates mandatory fields					
		Non Refundal	ble Withdrawal Calculator		
Employee No.		Employee Name			
Date of Leaving					
Purpose of Withdrawal	Illness of emplo	oyee or member of his f	amily.		
Purpose	liness of employee o	or member of his family.			
Conditions	(i) Stay in hospital at	least for a month or	Select the 'Purpose of	of Withdrawal' from the list.	
	(ii) major surgical op	eration in a hospital or			
			nental derangement or heart ailment with	n sanctioned leave by his employer.	
	(iii) suffering from T.	B, leprocy, paralysis, cancer, m	nental derangement or heart ailment with and benefits thereunder are not actually		
	(iii) suffering from T. (iv) Employer certifie	B, leprocy, paralysis, cancer, m is that the ESI Scheme facility a		available to the member or	SI Scheme.
No of Months	(iii) suffering from T. (iv) Employer certifie	B, leprocy, paralysis, cancer, m is that the ESI Scheme facility a	and benefits thereunder are not actually	available to the member or	SI Scheme.
	(iii) suffering from T. (iv) Employer certifie (v) the member prode	B, leprocy, paralysis, cancer, m is that the ESI Scheme facility a uces a certificate from the ESIC	and benefits thereunder are not actually C to the effect that he has ceased to be	available to the member or eligible for cash benefits under the ES	
No of Months Member's contribution No. of months X Wages	(iii) suffering from T. (iv) Employer certifie (v) the member prode	B, leprocy, paralysis, cancer, m is that the ESI Scheme facility a uces a certificate from the ESIC * PF Wages	and benefits thereunder are not actually C to the effect that he has ceased to be	available to the member or eligible for cash benefits under the ES	
Member's contribution	(iii) suffering from T. (iv) Employer certifie (v) the member prode	B, leprocy, paralysis, cancer, m is that the ESI Scheme facility a uces a certificate from the ESIC * PF Wages <u>* Estimated cost o</u>	and benefits thereunder are not actually C to the effect that he has ceased to be Enter details.	available to the member or eligible for cash benefits under the ES Percentage (%)	100
Member's contribution	(iii) suffering from T. (iv) Employer certifie (v) the member prod	B, leprocy, paralysis, cancer, m is that the ESI Scheme facility a uces a certificate from the ESIC PF Wages <u>* Estimated cost o</u> CALC	and benefits thereunder are not actually C to the effect that he has ceased to be Enter details.	eligible for cash benefits under the ES Percentage (%) Enter details.	100
Member's contribution	(iii) suffering from T. (iv) Employer certifie (v) the member prod	B, leprocy, paralysis, cancer, m is that the ESI Scheme facility a uces a certificate from the ESIC PF Wages <u>* Estimated cost o</u> CALC	and benefits thereunder are not actually C to the effect that he has ceased to be Enter details.	eligible for cash benefits under the ES Percentage (%) Enter details.	100
Member's contribution No. of months X Wages Non Refundable Withdrawal - I	(iii) suffering from T. (iv) Employer certifie (v) the member prod	B, leprocy, paralysis, cancer, m is that the ESI Scheme facility a uces a certificate from the ESIC PF Wages <u>Estimated cost of</u> CALC bove 3)	and benefits thereunder are not actually C to the effect that he has ceased to be Enter details.	eligible for cash benefits under the ES Percentage (%) Enter details.	100

## His/her own marriage, the marriage of his/her daughter, son, sister or brother

	Non Refundable Withdra			
		awal Calculator		
	Employee Name			
His/her own marriage	, the marriage of his/her daug	hter, son, sister or b	rother.	
His/her own marriage, the ma	arriage of his/her daughter, son, sister o	or brother.		
(ii) his own share of contribu (iii) Maximum 3 advances are	tion with interest thereon standing to h e admissible to a member for marriage &	is credit in the Fund should	be more than Rs.1000/-	rawal' from the list.
N.A.	* PF Wages	N.A.	Percentage (%)	50
(27% of this amount will be counider for eligibility of the risp				
N.A.	Estimated cost of marriage		Enter details.	
	CALCULATE	RESET	Click here to reset the ca	alculator.
	/	ck bara		
ll details click here to eligible amount		CK HETE		
	His/her own marriage, the ma (i) 7 years. membership of th (ii) his own share of contribu- (iii) Maximum 3 advances are (iv) Application should be ma N.A. (275 of the amount elliptic cost ther for eligibility of the table of above 3) N.A. I details click here to	His/her own marriage, the marriage of his/her daughter, son, sister of (i) 7 years, membership of the fund (ii) his own share of contribution with interest thereon standing to h (iii) Maximum 3 advances are admissible to a member for marriage 3 (iv) Application should be made before marriage. N.A. PF Wages CDS of the amount will be could be for entry of the amount will be could be for the fill the Form Clift	His/her own marriage, the marriage of his/her daughter, son, sister or brother. (i) 7 years, membership of the fund (ii) his own share of contribution with interest thereon standing to his credit in the Fund should (iii) Maximum 3 advances are admissible to a member for marriage & post-matriculation educat (iv) Application should be made before marriage. N.A. PF Wages N.A. CALCULATE RESET e Amount (least of above 3)	(i) 7 years, membership of the fund (ii) his own share of contribution with interest thereon standing to his credit in the Fund should be more than Rs.1000/- (iii) Maximum 3 advances are admissible to a member for marriage & post-matriculation education. (iv) Application should be made before marriage. N.A. Percentage (%) M.A. Percentage (%) M.A. Percentage (%) CALCULATE RESET Click here to reset the calculate e Amount (least of above 3) To fill the Form Click here

## Children's post-matriculation education

* Indicates mandatory fields					
		Non Refundable Withd	rawal Calculator		
Employee No.		Employee Name			
Date of Leaving	_				
Purpose of Withdrawal	Children's post-matr	iculation education.			
Purpose	Children's post-matriculation	education.	Calast the 'D	urpose of Withdrawal' from	41-11-4
	(ii) his own share of contrib	ution with interest thereon standing to	his credit in the Fund shou	ld be more than Rs.1000/-	
No of Months	(iii) Maximum 3 advances ar	e admissible to a member for marriage * PF Wages	& post-matriculation educe	ntion. Percentage (%)	50
	Contract of the second s		-		50
Member's contribution	N.A.		-		50
Member's contribution	(52% of this amos stwill be coss ide r for elig billty of the rate	* PF Wages	N.A.	Percentage (%)	
Member's contribution No. of months X Wages	(52% of this amos stwill be coss ide r for elig billty of the rate	* PF Wages  * Estimated cost of course CALCULATE	N.A.	Percentage (%) Enter details.	
No of Months <u>Member's contribution</u> <u>No. of months X Wages</u> Non Refundable Withdrawal - I	N.A. (52% official amount will be coasider for eligibility official N.A.	* PF Wages  * Estimated cost of course CALCULATE	N.A.	Percentage (%) Enter details.	

## LIC Premium on life of the employee

* Indicates mandatory fields		
	Non Refundable Withdrawal Calculator	
Employee No.	Employee Name	
Date of Leaving		
* Purpose of Withdrawal	LIC premuim on life of the employee.	~
Purpose	LIC premuim on life of the employee. Select the 'Purpose of Withdrawal' from the list.	
Conditions	(i) Premium is payable yearly.	
	(ii) Members own contribution plus interest should be sufficient to pay the premium and	
	(iii) The policy is legally assignable to the trustees.	
	(iv) No educational endowment policy or marriage endowment policy is due for payment.	
Member's contribution		
* Premium Amount	Enter details.	
	CALCULATE RESET Click here to reset the calculator.	
Non Refundable Withdrawal	- Eligible Amount	
After filii	ing all details click here to To fill the Form Click here	

Expenses of the damage caused to the movable or immovable property due to flood, cyclone, earthquake or.....

	vable or immovable property due to flood, cyclon movable property due to flood, cyclone, earthquake or oth Select the 'Purpose of Withdrawal' fr	ner convulsion of nature.
Date of Leaving         Purpose of Withdrawal         Expenses of the damage caused to the movable or in         Purpose         Expenses of the damage caused to the movable or in         Conditions         (i) The state government declaration.         (ii) Application should be made within 4 months from         No of Months         N.A.         * PF Wages         * Member's contribution         (50% of this amount will be consider for eligibility offenia)	Select the 'Purpose of Withdrawal' from the date of declaration by state government.	ner convulsion of nature.
* Purpose of Withdrawal       Expenses of the damage caused to the movable or in         Purpose       Expenses of the damage caused to the movable or in         Conditions       (i) The state government declaration.         (ii) Application should be made within 4 months from         No of Months       N.A.         Member's contribution       (60 % of this amount will be consider for eligibility oriteria)	Select the 'Purpose of Withdrawal' from the date of declaration by state government.	ner convulsion of nature.
Purpose       Expenses of the damage caused to the movable or in         Conditions       (i) The state government declaration.         (ii) Application should be made within 4 months from         No of Months       N.A.         Member's contribution       (60 % of this amount will be consider for eligibility oriteria)	Select the 'Purpose of Withdrawal' from the date of declaration by state government.	ner convulsion of nature.
Conditions       (i) The state government declaration.         (ii) Application should be made within 4 months from         No of Months       N.A.         Member's contribution       (50 % of this amount will be consider for eligibility oriteria)         * Amount       Amount	Select the 'Purpose of Withdrawal' from the date of declaration by state government.	rom the list.
(ii) Application should be made within 4 months from         No of Months       N.A.         Member's contribution       (50 % of this amount will be consider for eligibility oriteria)         * Amount       • • • • • • • • • • • • • • • • • • •	he date of declaration by state government.	
Member's contribution (50 % of this amount will be consider for eligibility oriteria)	N A	50
(50% of this amount will be consider for eligibility oriteria)		
Amount Enter details.		
	Click here to reset the calcula	itor.
CALCULATE Non Refundable Withdrawal - Eligible Amount (least of above 2)	RESET	
After filiing all details click here to calculate the eligible amount		will display here.

## If establishment is locked or closed down for more than 15 days

* Indicates mandatory fields	
	Non Refundable Withdrawal Calculator
Employee No.	Employee Name
Date of Leaving	
* Purpose of Withdrawal	If establishment is locked or closed down for more than 15 days.
Purpose	If establishment is locked or closed down for more than 15 days.
Conditions	(i) An employee is unemployed without any compensation for not receiving wages for continuous period of more than 2 months due to reason other than strike.
Member's contribution	
	CALCULATE RESET Click here to reset the calculator.
Non Refundable Withdrawal -	Eligible Amount
	To fill the Form Click here
	ng all details click here to the eligible amount for Non refudable withdrawal will display here.

## If the employee is unemployed for a period of not less than one month

OAN CALCUL	ATOR				
* Indicates mandatory fields					
	Non	Refundable With	drawal Calculator		
Employee No.	Er	mployee Name			
Date of Leaving					
* Purpose of Withdrawal	If the employee is unen	nployed for a period of	not less than one month	۱.	
Purpose	If the employee is unemploye	ad for a period of not less th	an one month.	Select the 'Purpose of With	drawal' from the list
Conditions	(i) Application require within o	one month from date of leav		Select the Turpose of With	urawar nont the list.
No of Months	N.A.	PF Wages	N.A.	Percentage (%)	75
Member's contribution	C	ompany's contribution			
	(75% of this amount will be consider for eligibility oriteria)		(75% of this amount will be eligibility criteria)	consider for	
		CALCULATE	RESET	Click here to reset the	he calculator.
Non Refundable Withdrawal	- Eligible Amount				
	/				
	g all details click here to	To fill the Form	Click here		
calculate ti	he eligible amount			<u> </u>	
		Your eligible a	mount for Non refudable	withdrawal will display he	ere.

## Entry Form

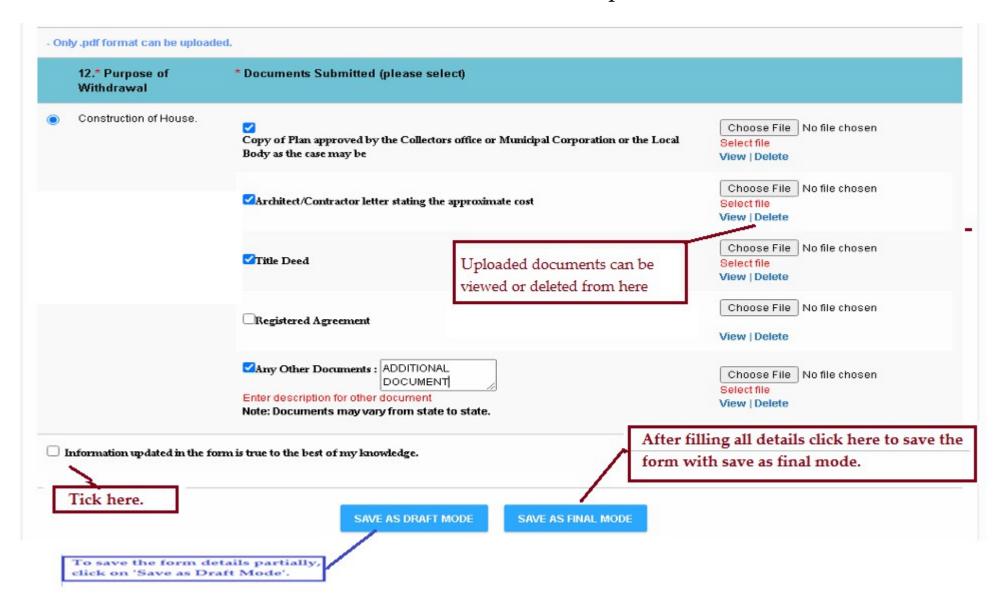
	All *(asterick) mark fields are mandatory.
	APPLICATION FORM TOWARDS WITHDRAWAL
	Date of Application 05/08/2020
Eligible Amount *	Enter address
1. Name of the Employee :	for communication
2. * Address for Communication :	
Enter mobile no.	4. Date of PF Membership : Enter Email ID to get OTP for e-sign the application
5. * Mobile/Phone No :	6. * Email : (Require for receiving OTP and Mail alerts.)
7. Location/Unit :	8. Employee No. :
9. UID No.(Aadhar Card) :	10. UAN :
11. * Last Salary Drawn (Basic + DA) :	12. PAN :
13.* Mode of Payment OCheque ORTGS/M	Enter details.
Name of Bank	Center(Location) Bank Branch & Address
Bank A/C No.	Confirm Bank A/c No. IFS Code
MICR Code	

## Purchase of Site for Construction of House- Example 1

### • Employee has to upload the file in pdf only and the file size should not exceed more than 1 MB

- Only .pdf format can be uploaded.		
12.* Purpose of Withdrawal	* Documents Submitted (please select)	
Purchase of Site for construction of House.	Registered Agreement	Choose File No file chosen
	Certificate from Hsg Soc./Builder	Choose File No file chosen
Select the documents to be submitted.	Allotment Order (if through Agency)	Choose File No file chosen Upload the document from View   Delete here.
	Title Deed	Choose File No file chosen
	Any Other Documents :	Choose File No file chosen
Information updated in the form is true to the best of my kno		
Internation updated in the room is true to the best of my kno	wzeage.	After filling all details click here to save the
Tick on here.		form with save as final mode.
To save the form details partially, click on 'Save as Draft Mode'.	SAVE AS DRAFT MODE SAVE AS FINAL MO	DDE
* E-Signature	GENERATE CODE	VERIFY-ESIGN
	idity of E-Sign Code is 10 minutes. orm will not be processed unless the E-Sig	mis verified.
		nerate Code' to receive OTP and verify by IFY ESIGN' after entering code.

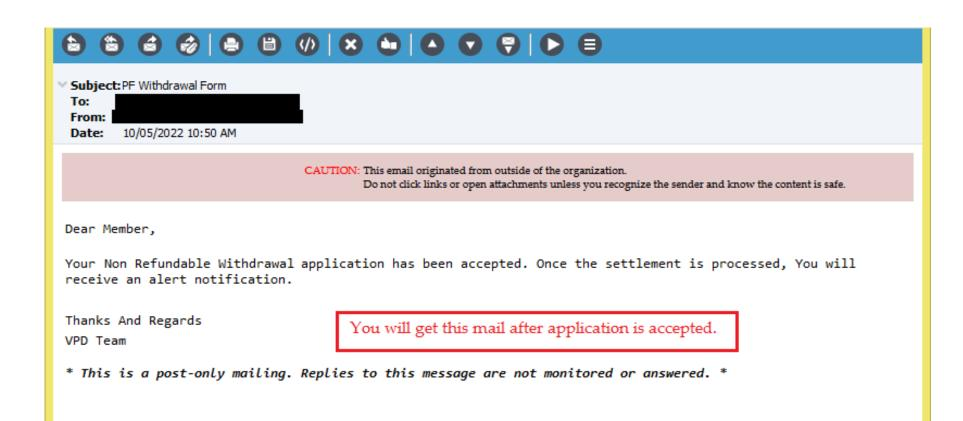
#### Construction of House- Example 2



# E-sign Code mail alert

S S S B B 0 × S S F S E	
<ul> <li>Subject: NRW Form</li> <li>To:</li> <li>From:</li> <li>Date: 06/08/2021 06:31 PM</li> <li>Security: ♥ Verified Sender DKIM</li> </ul>	
CAUTION: This email originated from outside station. Do not click links or open attack of unless you recognize the sender and know the content is safe.	
Dear Member,	
Your E-sign code for Non Refundable Withdrawal Form verification is	
Please do not share this code with anyone.	
Thanks And Regards VPD Team	
* This is a post-only mailing. Replies to this message are not monitored or answered. *	

## Application Accept mail alert



## Alert message post successful E-sign process.

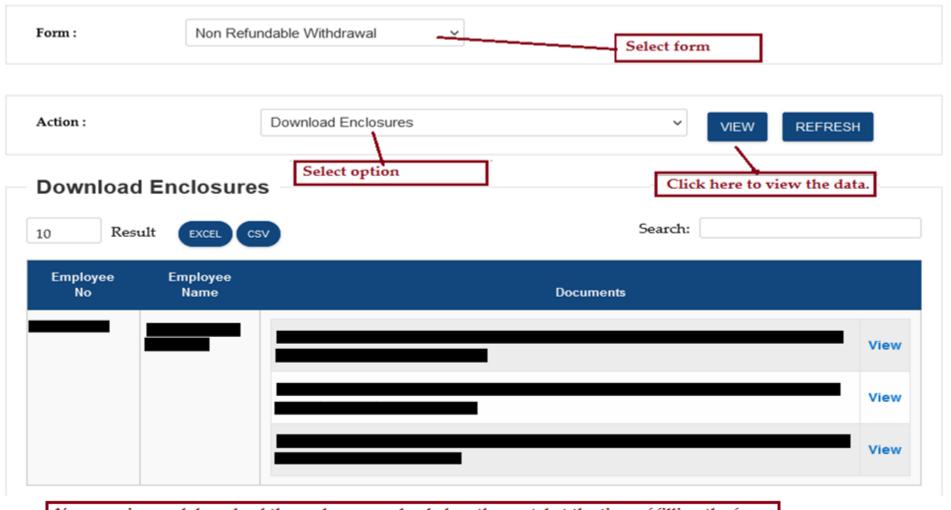


## Form Wise Status

Under this utility you can view the claim status of your Forms.

	You	can select Form here
Form :	Select Form V	610
Action :	- Select Action	VIEW REFRESH
		ou can check claim status after select Action & click on View
		Form :       - Select Form -         Action :       - Select Action -

Employee can download the enclosures through their login.



You can view and download the enclosures uploaded on the portal at the time of filling the form.

## Application Reject Mail Alert with Rejection Reason

Subject: NRW           To:           From:           Date:         22/04/2021 05: 16 PM
CAUTION: This email originated from outside of the organization. Do not click links or open attachments unless you recognize the sender and know the content is safe.
Your Non Refundable Withdrawal application has been rejected and reason is: Incorrect signature image uploaded.
Thanks And Regards VPD Team
* This is a post-only mailing. Replies to this message are not monitored or answered. *

## Payment Processed Alert Mail

✓ Subject: PF Withdrawal Form
To: This mail alert will be recieved once your application is processed.
From:
CAUTION: This email originated from outside of the organization. Do not click links or open attachments unless you recognize the sender and know the content is safe.
Dear Member,
Your request for Non Refundable Withdrawal application has been processed and amount will be credited in next
— working days
Thanks And Regards
VPD Team
* This is a post-only mailing. Replies to this message are not monitored or answered. *

## Payment Credited Alert Mail

Subject: Non Refundable Withdrawal Form     Read Message       To:     To:       From:     To:       Date:     16/12/2022 12:17 PM
CAUTION: This email originated from outside of the organization. Do not click links or open attachments unless you recognize the sender and know the content is safe.
Your Non Refundable Withdrawal application payment has been credited to your account.
Thanks And Regards VPD Team
* This is a post-only mailing. Replies to this message are not monitored or answered. *
VPD Team

## Calculation sheet upload mail alert

#### 

Subject: NRW

To: From: Date: 04/08/2021 01:51 PM Security: Verified Sender DKIM You will get this mail once the calculation sheet is uploaded on the portal. Download it through your account and keep for record purpose.

CAUTION: This email originated from outside of the organization. Do not click links or open attachments unless you recognize the sender and know the content is safe.

Dear Member,

Settlement statements of your Non Refundable Withdrawal application have been uploaded. Kindly login to your account and download the same for your reference and records.

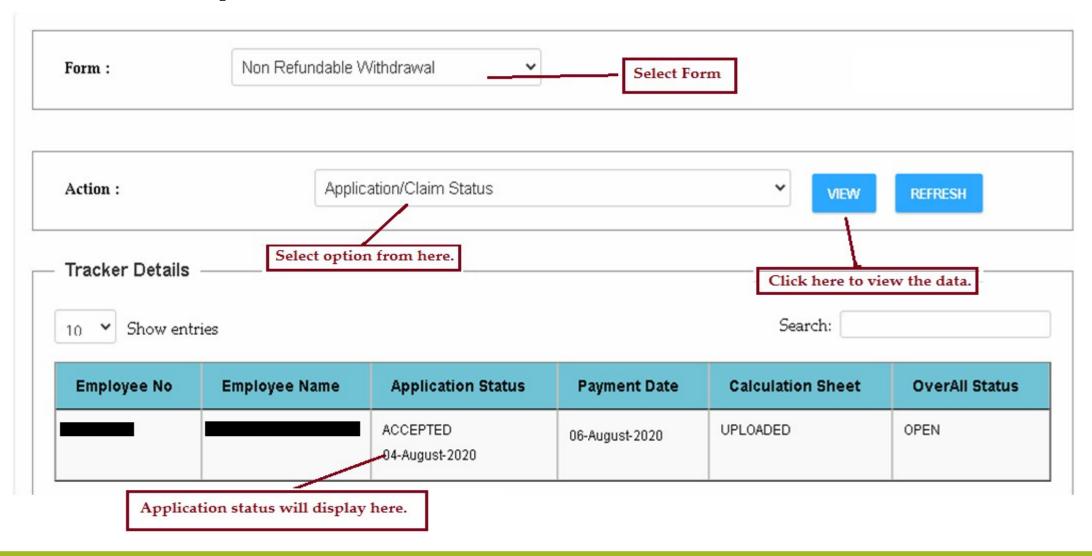
Thanks And Regards

VPD Team

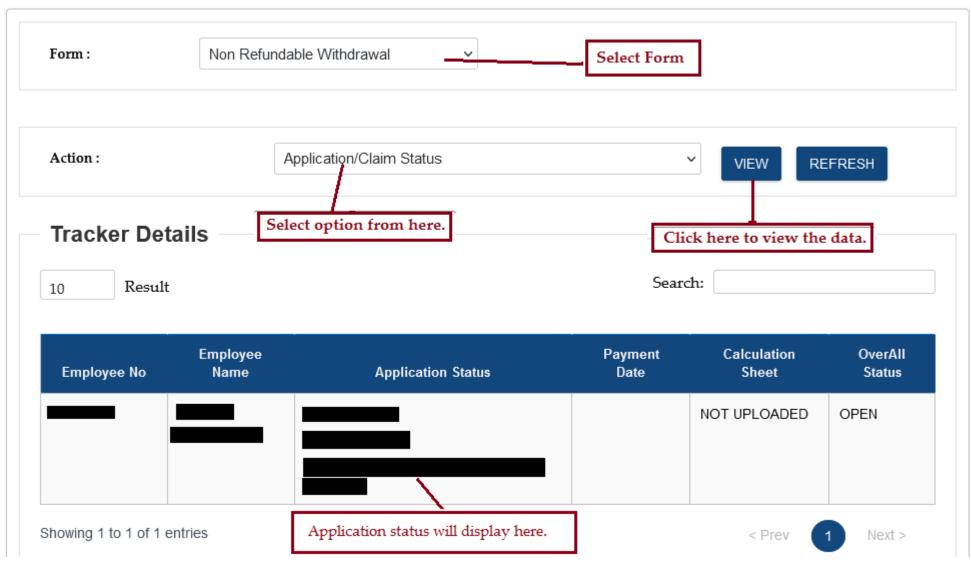
\* This is a post-only mailing. Replies to this message are not monitored or answered. \*

## Application Status

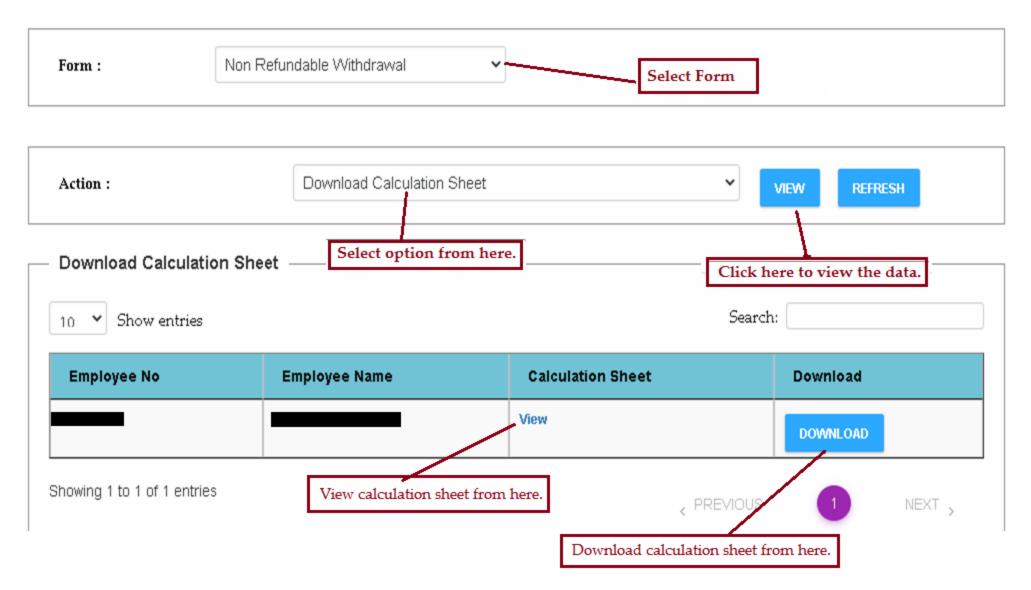
Employee can view the status of his Application, whether accepted, rejected, payment made or the calculation sheet is upload.



Employee can view the application rejected status along with rejected reason. Post rejection the application get converted into the editable format for correction. Rest of the process is same to process the application



## **Download Calculation Sheet**



## Calculation sheet

CALCU	LATION SHEET FOR NON-REFUNDABLE LOA	21/1
	A DETAILS OF THE EMPLOYEE	
	1 NAME OF THE EMPLOYEE	
	2 PF A/C NO.	
	3 DATE OF JOINING	
	4 DATE OF MEMBERSHIP	
	5 DATE OF LEAVING	
	6 DATE OF LOAN SANCTIONED	
	7 TOTAL P.F MEMBERSHIP	7.1 years
	B PURPOSE OF LOAN	
	Construction of house	
	C CONDITIONS FOR SANCTIONS	
	1] 5 yrs. from the date of completion of dwelling	house
	DENTITLEMENT	
	1] 36 MONTHS BASIC	
	(36 X 20000.00)	
	2] TOTAL PF ACCUMULATION	
	(Own Cant.: 1695331.00, Vol. Cant.: 0.00, Co's.Ca	nt.:1607005.00)
	3] COST OF THE SITE	
wnloaded or Viewed Calculation	4] AMOUNT APPLIED FOR	
sheet will look like this.	5] AMOUNT AVAILABLE FOR DISBURSED	
	(Own Cant.: 1695331.00, Vol.Cant.: 0.00, Co's.Ca	nt.:1607005.00)
	E DOCUMENTS REQUIRED	
	1] Original Allotment Order (in case the purchase	is through Agency)
	2] Original Title-Deed(if) purchase is from individ	ual
for VPI	O CONSULTANTS PVT LTD EMPLOYEES PRO	VIDENT FUND
TRUST		

## PF Withdrawal Form

Active employee cannot fill the form. He will get an alert post click on the Form.

#### EMPLOYEE DETAILS

Employee Number:		
Name:		
Father/Husband Name:		
Gender:	Male	
Permanent Address:		
Mobile No.:	-	
Nationality:	-	vpdnew.vpdconsultants.com says
Date of Birth:		You have not left the organisation / Your date of leaving is not updated and so you are not entitled to fill the form.
Date of Joining:	15/05/2003	ок
Email Id:	-	
UID(Aadhar Card No):		
Date of Leaving:		
Date of Settlement:		This alert will display if the Date of Leaving is not updated.

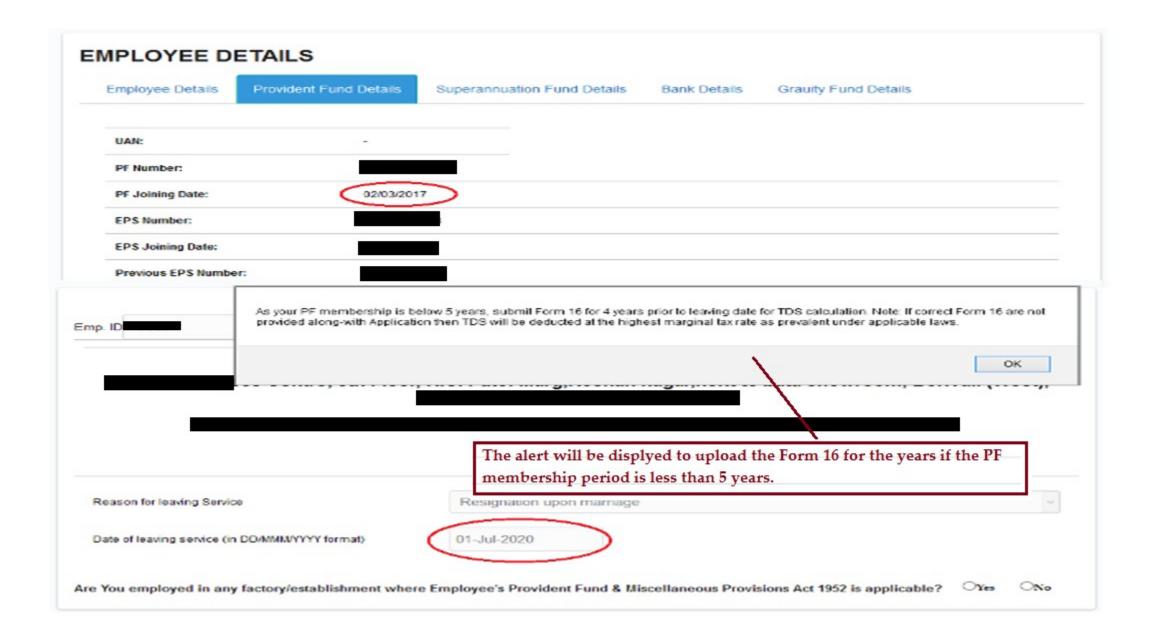
# Advisory Notes


	,	
FORM FOR WITHDRAWA	L OF PROVIDENT FUND ACCUMULATION	ONS ON SEPARATION
FORM FOR WITHDRAWA	L OF PROVIDENT FUND ACCUMULATION	ONS ON SEPARATION
		ONS ON SEPARATION
FORM FOR WITHDRAWA	Resigned	ONS ON SEPARATION

mp. ID		
FORM FOR WITHDRAW	ACCUMULATIONS ON SEPARATION	
Reason for leaving Service	Resigned	×
Date of leaving service (in DD/MMM/YYYY format)	01-Jul-2020	
re You employed in any factory/establishment who	ere Employee's Provident Fund & I	Aiscellaneous Provisions Act 1952 is applicable? ©Yes ONo
is advisable to transfer your PF accumulation to p	resent employer by virtue of which	you will be getting the benefits of continuity of membership, which a
s under.		
You can withdraw your PE accumulation for vario	us reasons such as Housing Marr	age, Education etc. wherein the criteria for withdrawal is membersh
PF.	s reasons such as nousing, man	age, Education etc. Micrein the criteria for withdrawaris memoeran
) Tax free interest		
	ership under EPS 1995.	ad all instructions and select
) Tax free interest ) Better pension benefits due to continuity of memb	Inc.	ad all instructions and select propriate option from here.

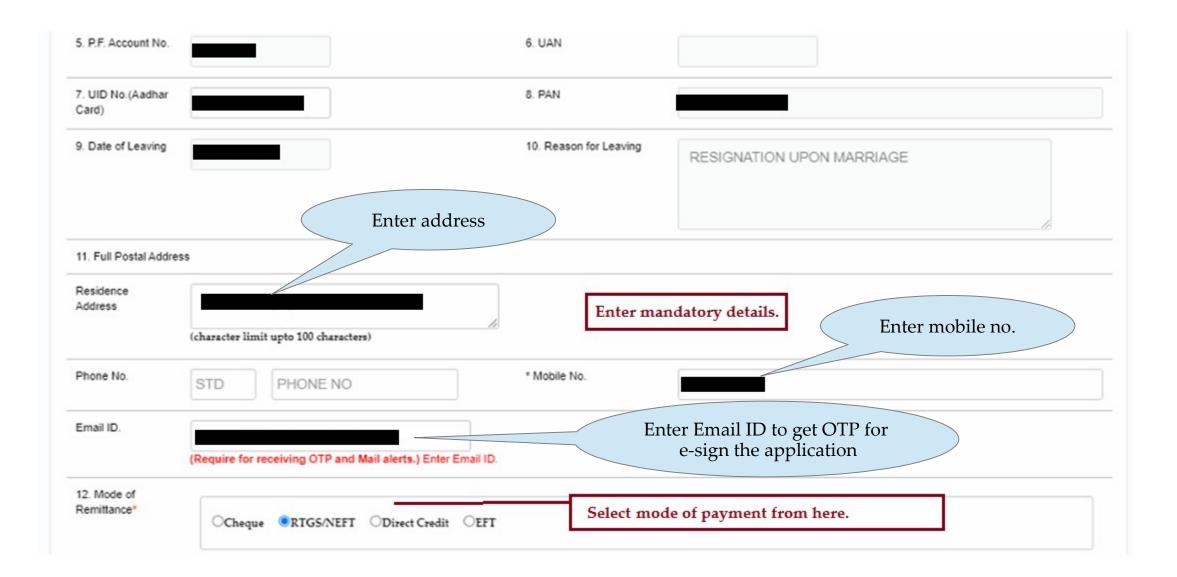
Kindly fill-up the Transfer-in Form-13 at you	ir present employer to transfer your PF accumu	lation to your current PE account
		ARATION
		ок
Reason for leaving Service	Resigned	
Date of leaving service (in DD/MMM/YYYY format)	01-Jul-2020	
Date of leaving service (in Downwiker ( ) )		
	ere Employee's Provident Fund & Miscell	aneous Provisions Act 1952 is applicable? ©Yes ONo
re You employed in any factory/establishment whe		aneous Provisions Act 1952 is applicable? <sup>OYes</sup> ONo
are You employed in any factory/establishment whe		
re You employed in any factory/establishment whe is advisable to transfer your PF accumulation to pe s under:	resent employer by virtue of which you w	III be getting the benefits of continuity of membership, which
are You employed in any factory/establishment when is advisable to transfer your PF accumulation to per- is under:	resent employer by virtue of which you w	
are You employed in any factory/establishment when is advisable to transfer your PF accumulation to pr s under: ) You can withdraw your PF accumulation for variou	resent employer by virtue of which you w	III be getting the benefits of continuity of membership, which

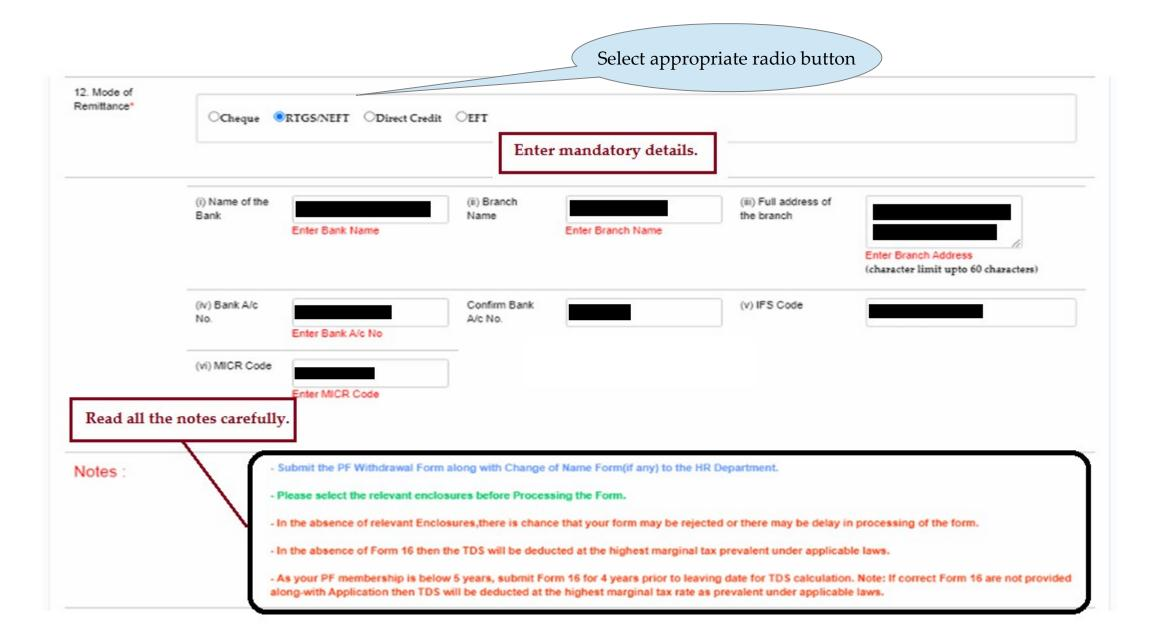
You have not completed 60 days waiting period	d from date of leaving.Please fill up the form after 60 days.
	ОК
FORM FOR WITHDRAW	AL OF PROVIDENT FUND ACCUMULATIONS ON SEPARATION Since employee has to fill the form after 60 days from date of leaving. If the days are not crossed the above alert will get displayed
FORM FOR WITHDRAW	Since employee has to fill the form after 60 days from date of leaving. If the days are not crossed the above alert will get



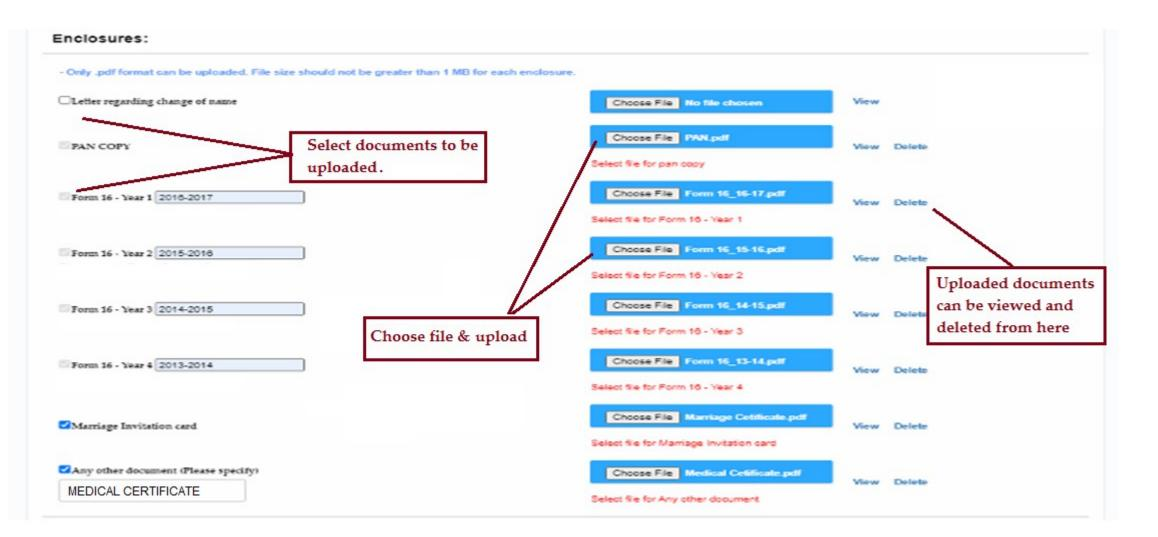




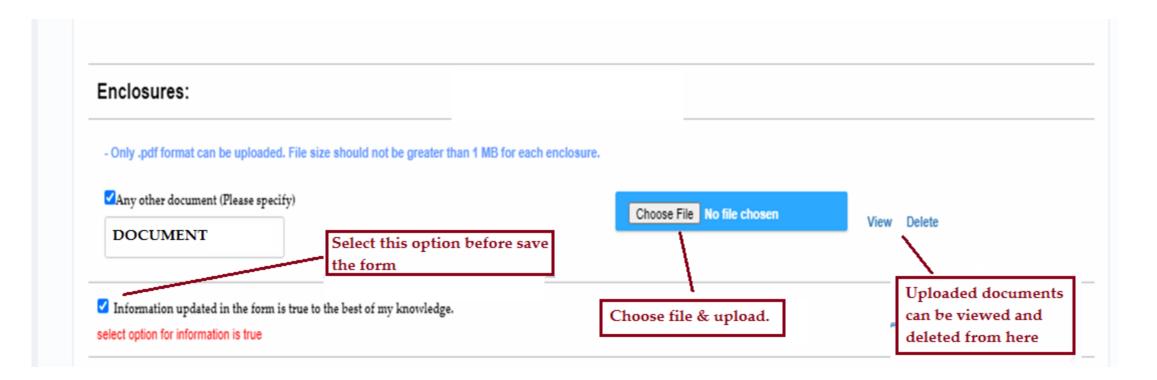




# Enclosures if form filling due to Resignation upon Marriage and PF membership less than 5 years



# Enclosures if form filling due to Resignation and PF Membership more than 5 years

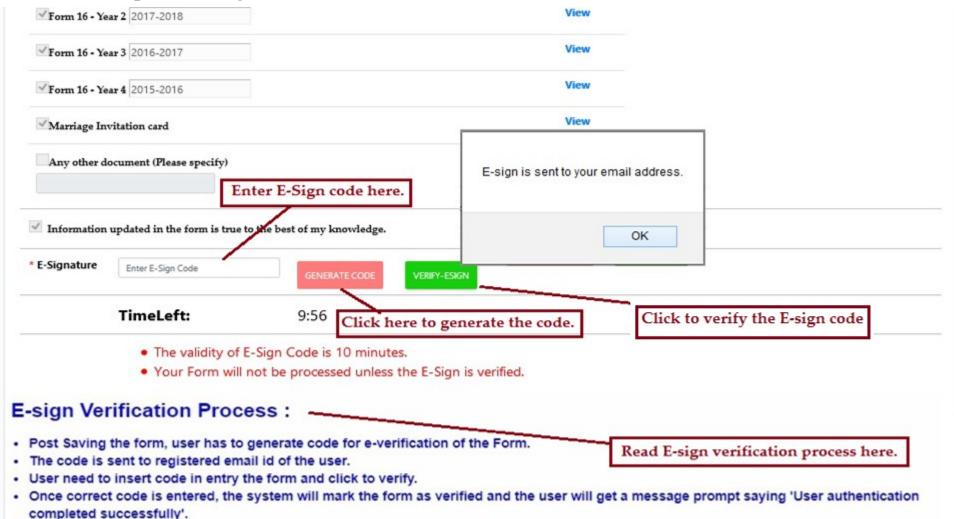


#### Alert Post Save as Final Mode

Form is saved successfully. Please E-sign to process the Form.

#### E-sign Process

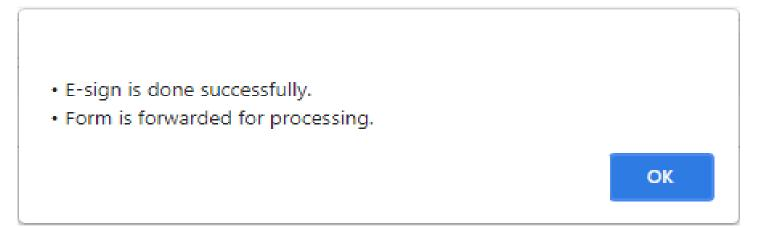
For the authentication, the user has to E-sign the application. The E-sign code is mailed to the employee through the email id updated in the application. Unless the process is completed the application is not forwarded ahead for processing.



# E-sign Code Mail Alert

8866888	
<ul> <li>Subject: PF Withdrawal Form</li> <li>To:</li> <li>From:</li> <li>Date: 23/04/2021 10:07 AM</li> </ul>	E-sign code will receive through mail after click on Generate code
CAUTION: This email originated from outside of the organization Do not click links or open attachments unless you	aze the sender and know the content is safe.
Dear Member,	
Your E-sign code for Provident Fund Withdrawal Form verification :	is'zpvcZP'
Please do not share this code with anyone.	
Thanks And Regards VPD Team	
* This is a post-only mailing. Replies to this message are not mo	nitored or answered. *

#### Alert message post successful E-sign process.



#### Form Wise Status

Under this utility you can view the claim status of your Forms.

	You	can select Form here
Form :	Select Form V	610
Action :	- Select Action	VIEW REFRESH
		ou can check claim status after select Action & click on View
		Form :       - Select Form -         Action :       - Select Action -

# Application Reject Mail Alert

Subject: PF Withdrawal	You will receive an email alert when your application is rejected. You
To:	
From:	have to login to the portal and make the correction in the application as
Date: 23/04/2021 10:12 AM	per rejection reason mentioned here and to re-submit the form.
	1 /
CAL	JTION: This email originated from outside of the organization.
	Do not click links or open attachments unless you recognize the sender and know the content is safe.
Dear Member,	
Deal Membel,	
Your Provident Fund Withdrawal	application has been rejected and reason is:Wrong Form 16 is
uploaded for F.Y. 2016-2017.	
Thanks And Regards	
VPD Team	
* This is a post-only mailing	Replies to this message are not monitored or answered. *
a mis is a post only matring.	Reprise of ones mossage are not mentioned of answered. "

#### Download Enclosures

									VIEW	REFRESH	
Application/Cla 10 ~ Show	<b>aim Status</b> entries		Select op	otion				Se	Click here	to view the d	ata.
	mployee Name	Change of Name	PAN	Form 16 - Year1	Form 16 - Year2	Form 16 - Year3	Form 16 - Year4	Visa	Doctor's Certificate	Marriage Invitation card	Any docu
	_		View	View	View	View	View			View	View

## Application Accepted Mail Alert

<b>≥ ≥ ≤ ⊘ ≥ </b> 0 × • <
<ul> <li>Subject: PF Withdrawal</li> <li>To:</li> <li>From:</li> <li>Date: 23/04/2021 10:14 AM</li> </ul> You will receive this e-mail after your application is Accepted
CAUTION: This email originated from outside of the organization. Do not click links or open attachments unless you recognize the sender and know the content is safe.
Dear Member,
Your Provident Fund Withdrawal application has been accepted. Once the settlement is processed, you will receive an alert notification.
Thanks and Regards
VPD Team
* This is a post-only mailing. Replies to this message are not monitored or answered. *

## Application status

#### Employee can view his/her Application status.

Action :	Ap	plication/Claim status			VIEW	
racker Details		ption from here.		Click	here to view the data.	
0 V Show	entries				Search:	
			California	Payment	Settlement Enclosures	Status
Employee No	Employee Name	Application Status	Settlement	Payment	Settlement Enclosures	Status

#### Settlement Status Mail Alert

<ul> <li>Subject: PF Withdrawal Form</li> <li>To:</li> <li>From:</li> <li>Date: 07/05/2022 02:36 PM</li> </ul> This mail alert will be received once your application is settled.
CAUTION: This email originated from outside of the organization. Do not click links or open attachments unless you recognize the sender and know the content is safe.
Dear Member,
Your request for Provident Fund Withdrawal application has been processed and amount will be credited in next — working days
Thanks And Regards VPD Team
st This is a post-only mailing. Replies to this message are not monitored or answered. $st$

# Payment Processed Mail Alert

	8 • • • • • • •
<ul> <li>Subject: PF Withdrawal</li> <li>To:</li> <li>From:</li> <li>Date: 27/01/2021 02:40 PM</li> </ul>	This mail alert will be received as soon as your payment is done.
Dear Member,	
Your Provident Fund Withdrawal a	pplication payment has been credited to your account.
Thanks And Regards VPD Team	
* This is a post-only mailing. R	Replies to this message are not monitored or answered. *

### Statement/Annexure K Upload Mail Alert

Subject: PF Withdrawal To: From: Date: 27/01/2021 03:27 PM	This mail will be received once your settlement related documents are uploaded. You have to login and download the same from the portal for your record purpose.
Dear Member,	
	PF Withdrawal application have been uploaded. Kindly login to your for your reference and records.
Thanks And Regards VPD Team	
* This is a post-only mailing.	Replies to this message are not monitored or answered. *

# Application Status- Post Payment and Enclosure Upload

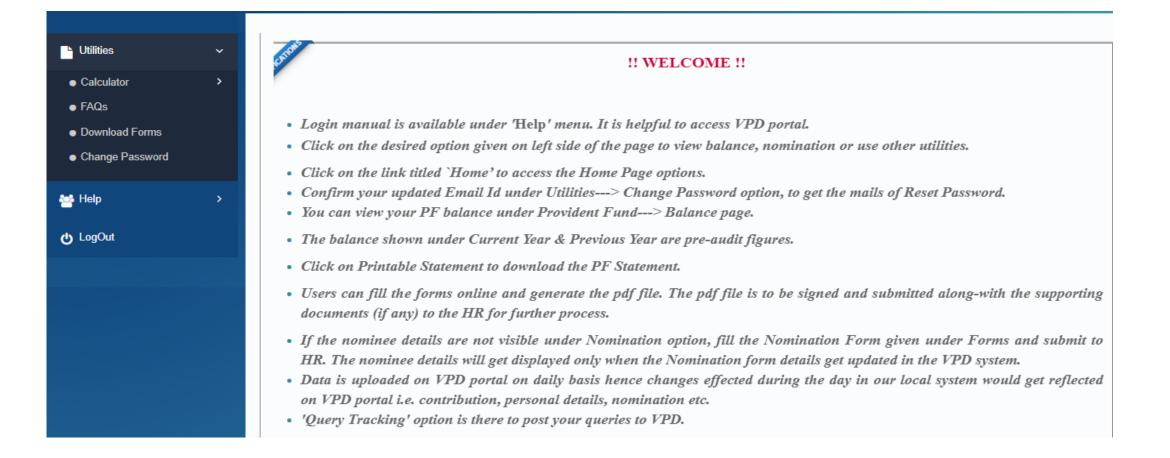
Action :	A	pplication/Claim status		~	VIEW REFRESH	
racker Details	Select optic	on from here.		Click here to view	the data.	
0 🗸 Show	entries			S	earch:	
Employee No	Employee Name	Application Status	Settlement	Payment	Settlement Enclosures	Status
			16-September-2020	16-September-2020		Close

#### Download Statements

Action :	Dow	mioad Statements			VIEV	V REFRE	езн
ownload State		elect option fro	m here.	Click here to	o view the da	ata.	
0 🗸 Show e	ntries				Search:		
Employee No	Employee Name	AnnexureK	PFStatement	CoverLetter	Form 16	Other	Download
		View	View				DOWNLOAD
owing 1 to 1 of 1 e	Von car	n view & down	load documents	from here		< Previous	1 Next

#### Utilities

Following options are available under utilities such as FAQ, Download Forms, Change Password, Download PDF Reader.



#### FAQs

Here you can browse through FAQs for any of your queries related to the Provident Fund / Pension Scheme / Deposit Linked- Insurance Scheme.

FAG	as a second s
	<u>1</u>  2 3 4 5
	NEXT >>
These provis discla	dent Fund/Pension Scheme/Deposit Linked-Insurance Scheme Frequently asked Questions (FAQ's) are general information based on the commonly sought responses and do not amount to advice on any particular matter. You are advised to seek relevant ions of the appropriate statutes and Acts, along with the rules, circular and notifications issued from time to time, before acting on the basis of any information contained herein. We expressly im all warranties of any kind, whether expressed or implied that the enclosed statements will meet your requirements, will be uninterrupted, timely, secure or error-free. In no event shall VPD be liable y direct, indirect, incidental, punitive or consequential damages of any kind whatsoever with respect to the present FAQ's.
1.	What is PF Scheme? Click on the questions to get the answers.
2.	Who administers the Scheme/fund?
3.	Which establishments are covered by the Act?
4.	Who is eligible to become a member of the Fund?
5.	What is meant by "excluded employee"?
6.	Are the persons employed by or through a contractor covered under the Scheme?
7.	What is the contribution payable by the employee and employer under the scheme?
8.	Is it permissible for any member to contribute at a rate higher than the rate of 12 percent?
9.	Is any interest payable on the Provident Fund accumulations of a member?
10.	What are the withdrawal facilities available from the fund?
11.	Can an employee transfer his PF accumulation from another Trust/RPFC to present Employer?
12.	What is the procedure for transfer of PF Accumulation/EPS Membership?
13.	When would I get my money back?

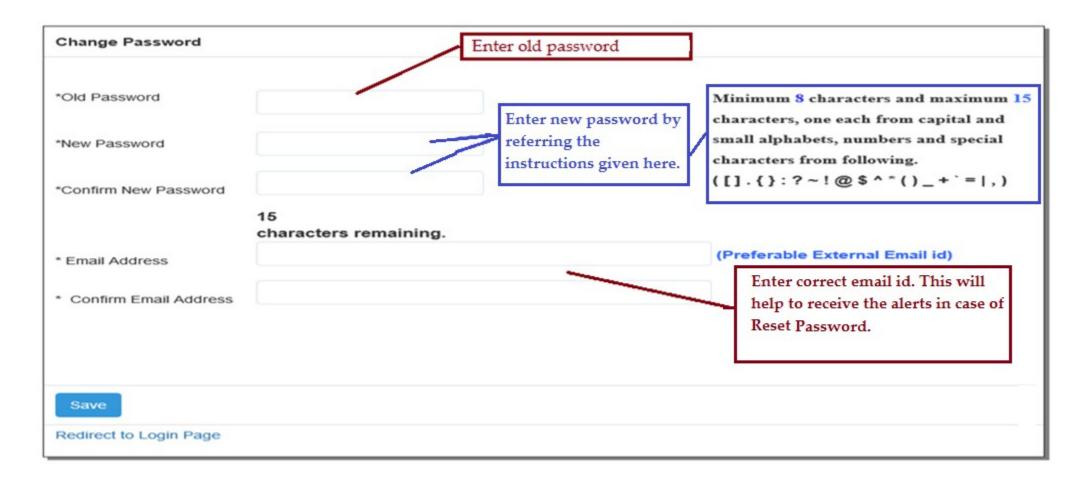
#### Download Forms

In this section, you can download ESIC / PF / Gratuity / Superannuation Forms such as Nomination Forms, Loan Withdrawal Forms etc. You can also view the sample forms which give an insight on how the forms should be filled.

oow	NLOAD FORMS	
+	ESIC Form	Click on the options to get the sample forms.
*	PF Form	
	PF Forms for Exempted	
	PF Forms for Un-exempted	
+	Gratuity	
+	Super Annuation	

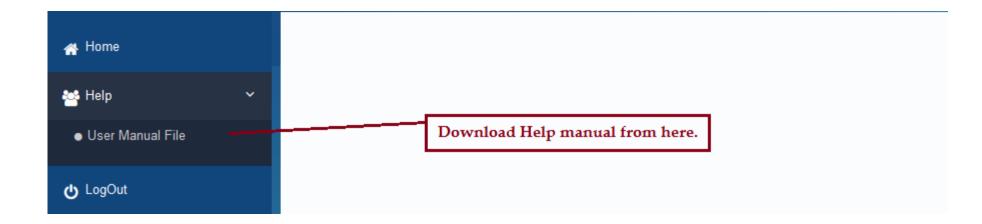
#### Change Password

Through this section, you can change your existing password as and when required.



### Help

In this section, you can download the login manual in PDF format.





# Thank You!!